

Yearly Results 1999-2000



Contents

SECTIONS

RESULTS SUMMARY	3
Baseball	19
Basketball	24
Cross Country	34
Drill	40
Football	42
Golf	46
Soccer	51
Softball	57
Swimming	61
Tennis	70
Track and Field	74
Volleyball	90
Wrestling	95

CLICK ON A SPORT OR PAGE NUMBER TO GO DIRECTLY TO THE LISTED PAGE



MOUNTAIN AMERICA

CREDIT UNION



1999-2000 UHSAA RESULTS

BASEBALL:

1 A

1ST PLACE

Green River

2ND PLACE

Wendover

2A

1ST PLACE

Grantsville

2ND PLACE

Parowan

3A

1ST PLACE

Cedar

2ND PLACE

Dixie

4A

1ST PLACE

Lone Peak

2ND PLACE

Provo

5A

1ST PLACE

Taylorsville

2ND PLACE

Timpanogos

BOYS BASKETBALL:

1 A

1ST PLACE

Green River

2ND PLACE

Milford

2A

1ST PLACE

South Sevier

2ND PLACE

Kanab

3A

1ST PLACE 2ND PLACE Bear River Hurricane

4A

1ST PLACE

Timpview

2ND PLACE

Provo

5A

1ST PLACE

Copper Hills

2ND PLACE

Brighton

GIRLS BASKETBALL:

1A

1ST PLACE

Panguitch

2ND PLACE

Rich

2A

1ST PLACE

South Sevier

2ND PLACE

Parowan

3A

1ST PLACE

Hurricane

2ND PLACE

Judge

4A

1ST PLACE

Olympus

2ND PLACE

Logan

5A

1ST PLACE

Kearns

2ND PLACE

Clearfield



BOYS CROSS COUNTRY:

1 A

1ST PLACE	St. Joseph
2ND PLACE	Valley
3RD PLACE	Dugway
4TH PLACE	Waterford
5TH PLACE	Panguitch
6TH PLACE	Whitehorse

2A

1ST PLACE	Grantsville
2ND PLACE	North Sevier
3RD PLACE	Grand
4TH PLACE	Duchesne
5TH PLACE	Millard
6TH PLACE	Enterprise

3A

1ST PLACE	Wasatch
2ND PLACE	Judge
3RD PLACE	Hurricane
4TH PLACE	Cedar City
5TH PLACE	Richfield
6TH PLACE	Pine View

4A

1ST PLACE	Provo	
2ND PLACE	American	Fork
3RD PLACE	East	
4TH PLACE	Fremont	
5TH PLACE	Logan	
6TH PLACE	Box Elder	

5A

1ST PLACE	Mountain	View
2ND PLACE	Bingham	
3RD PLACE	Orem	



4TH PLACE Alta

5TH PLACE Brighton 6TH PLACE Davis

GIRLS CROSS COUNTRY:

1A

1ST PLACE Wayne
2ND PLACE Waterford
3RD PLACE Panguitch
4TH PLACE St. Joseph
5TH PLACE Dugway
6TH PLACE Valley

2A

1ST PLACE Monticello
2ND PLACE Grantsville
3RD PLACE San Juan
4TH PLACE South Sevier
5TH PLACE North Summit
6TH PLACE North Sevier

3A

1ST PLACE Cedar City
2ND PLACE Canyon View
3RD PLACE Pine View
ATH PLACE North Sappet

4TH PLACE North Sanpete

5TH PLACE Delta 6TH PLACE Richfield

4A

1ST PLACE Mountain Crest
2ND PLACE East
3RD PLACE Fremont
4TH PLACE Provo
5TH PLACE American Fork
6TH PLACE Lone Peak



5A

1ST PLACE Bingham

2ND PLACE Mountain View

3RD PLACE Davis 4TH PLACE Orem

5TH PLACE Cottonwood 6TH PLACE Copper Hills

BOYS DIVING:

1ST PLACE Brighton
2ND PLACE Sky View
3RD PLACE Woods Cross
4TH PLACE Highland

GIRLS DIVING:

1ST PLACE Tooele
2ND PLACE Park City
(TIE) Olympus
(TIE) Carbon

DRILL TEAM:

1A

1ST PLACE Milford
2ND PLACE Panguitch
3RD PLACE Bryce Valley

4TH PLACE Piute 5TH PLACE Tabiona

2A

1ST PLACE Millard
2ND PLACE Manti
3RD PLACE Juab
4TH PLACE Parowan

5TH PLACE North Summit

3A

1ST PLACE Uintah 2ND PLACE Ogden 3RD PLACE Dixie

4TH PLACE Bear River (TIE) Snow Canyon

4A

1ST PLACE
2ND PLACE
3RD PLACE
4TH PLACE
5TH PLACE
Cyprus
Box Elder
Timpview
Bountiful
Logan
Cyprus

5A

1ST PLACE Brighton
2ND PLACE Hillcrest
3RD PLACE Northridge
4TH PLACE Bingham
5TH PLACE Hunter

FOOTBALL:

2A

1ST PLACE Manti

2ND PLACE South Summit

3A

1STPLACE Snow Canyon

2ND PLACE Emery

4A

1ST PLACE Weber 2ND PLACE Bountiful



5A

1ST PLACE

Skyline

2ND PLACE

Taylorsville

GOLF:

1 A

1STPLACE

Waterford

2ND PLACE

St. Joseph

3RD PLACE

Intermountain Christian

4TH PLACE

Green River

5TH PLACE

Wasatch Academy

6TH PLACE

Layton Christian

2A

1ST PLACE

Juab

2ND PLACE

Grand

3RD PLACE

San Juan

4TH PLACE 5TH PLACE Rowland Hall

J ILACE

North Summit

6TH PLACE

North Sevier

3A

1ST PLACE

Delta

2ND PLACE

Park City

3RD PLACE

Pine View

4TH PLACE 5TH PLACE Ogden

Carbon

6TH PLACE

Uintah

4A

1ST PLACE

Lone Peak

2ND PLACE

Fremont

3RD PLACE 4TH PLACE Springville Sky View

5TH PLACE

Timpview

6TH PLACE

Mountain Crest



5A

1ST PLACE

Davis

2ND PLACE

Cottonwood West Jordan

3RD PLACE 4TH PLACE

Northridge

5TH PLACE

Viewmont

6TH PLACE

Skyline

BOYS SOCCER:

3A

1ST PLACE

Ogden

2ND PLACE

Cedar

4A

1ST PLACE

Bountiful

2ND PLACE

Olympus

5A

1ST PLACE

Brighton

2ND PLACE

Alta

GIRLS SOCCER:

3A

1ST PLACE

Park City

2ND PLACE

Pine View

4A

1ST PLACE

East

2ND PLACE

Bountiful

5A

1ST PLACE

Alta

2ND PLACE

Brighton

SOFTBALL:

2A

1ST PLACE

Grand

2ND PLACE

Manti

3A

1ST PLACE

Snow Canyon

2ND PLACE

Bear River

4A

1ST PLACE

Spanish Fork

2ND PLACE

Springville

5A

1ST PLACE

Alta

2ND PLACE

Bingham

BOYS SWIMMING:

3A

1ST PLACE

Dixie

2ND PLACE

Cedar City

3RD PLACE

Lehi

4TH PLACE

Judge

4A

1ST PLACE

Murray

2ND PLACE

Cyprus Timpview

3RD PLACE 4TH PLACE

Lone Peak

5A

1ST PLACE

Taylorsville

2ND PLACE

Skyline

3RD PLACE

Brighton



4TH PLACE

Hunter

5TH PLACE

Kearns

GIRLS SWIMMING:

3A

1ST PLACE

Cedar City

2ND PLACE

Park City

3RD PLACE

Tooele

4TH PLACE

South Summit

4A

1ST PLACE

Cyprus

2ND PLACE

Murray

3RD PLACE

Sky View

4TH PLACE

Mountain Crest

5A

1ST PLACE

Brighton

2ND PLACE

Hunter

3RD PLACE 4TH PLACE Skyline Kearns

5TH PLACE

Mountain View

BOYS TENNIS:

1A/2A

1ST PLACE

Grantsville

2ND PLACE

Rowland Hall

(TIE)

Waterford

4TH PLACE

Manti

5TH PLACE

Gunnison

3A

1ST PLACE

Park City

2ND PLACE

Ogden

3RD PLACE

Snow Canyon

4TH PLACE

Dixie



5TH PLACE Judge 6TH PLACE Pine View

4A

1ST PLACE Timpview
2ND PLACE West
3RD PLACE Bountiful
4TH PLACE East

5TH PLACE Spanish Fork 6TH PLACE Highland

5A

1ST PLACE Skyline 2ND PLACE Brighton 3RD PLACE Orem

4TH PLACE Mountain View (TIE) Viewmont

6TH PLACE Alta

(TIE) Cottonwood

GIRLS TENNIS:

2A

1ST PLACE Grantsville 2ND PLACE Rowland Hall

3A

1ST PLACE Dixie
2ND PLACE Ogden
3RD PLACE Pine View
4TH PLACE Judge
(TIE) Park City

6THPLACE North Sanpete

4A

1ST PLACE Highland

2ND PLACE East

3RD PLACE Timpview



4TH PLACE

Pleasant Grove

5TH PLACE

Box Elder

(TIE)

Logan

5A

1ST PLACE

Brighton

2ND PLACE 3RD PLACE Skyline Hillcrest

(TIE)

Mountain View

5TH PLACE

Cottonwood

BOYS TRACK:

1A

1ST PLACE

Panguitch

2ND PLACE

Green River

3RD PLACE 4TH PLACE Dugway St. Joseph

5TH PLACE

Escalante

6TH PLACE

Milford

2A

1ST PLACE

North Summit

2ND PLACE

Millard Beaver

3RD PLACE 4TH PLACE

Gunnison

5TH PLACE

Juab

6TH PLACE

Duchesne

3A

1ST PLACE

Bear River

2ND PLACE 3RD PLACE Delta Dixie

4TH PLACE

Hurricane

5TH PLACE

Judge

6TH PLACE

Canyon View



4A

1ST PLACE Provo
2ND PLACE Box Elder
3RD PLACE Roy
4TH PLACE Murray
5TH PLACE Lone Peak
6TH PLACE Bountiful

5A

1ST PLACE Mountain View 2ND PLACE West Jordan

3RD PLACE Alta 4TH PLACE Davis

5TH PLACE Taylorsville

GIRLS TRACK:

1 A

1ST PLACE Wayne
2ND PLACE Panguitch
3RD PLACE Milford
4TH PLACE Dugway
5TH PLACE St. Joseph
6TH PLACE Rich

2A

1ST PLACE Millard
2ND PLACE Manti
3RD PLACE Juab
4TH PLACE Beaver
5TH PLACE Gunnison
6TH PLACE North Summit

3A

1ST PLACE Cedar
2ND PLACE Pine View
3RD PLACE Canyon View
4TH PLACE Delta



5TH PLACE Judge 6TH PLACE Tooele

4A

1ST PLACE Lone Peak
2ND PLACE Fremont
3RD PLACE Spanish Fork

4TH PLACE Weber

5TH PLACE Mountain Crest

5A

1ST PLACE Mountain View

2ND PLACE Kearns
3RD PLACE Bingham
4TH PLACE Alta
5TH PLACE Layton
6TH PLACE Clearfield

VOLLEYBALL:

1 A

1ST PLACE Rich
2ND PLACE Wayne
3RD PLACE Panguitch
4TH PLACE Piute

5TH PLACE Salt Lake Christian

6TH PLACE Tabiona

2A

1STPLACE San Juan

2ND PLACE South Summit

3RD PLACE Grand
4TH PLACE Parowan
5TH PLACE South Sevier

6THPLACE Manti



3A

1ST PLACE Morgan 2ND PLACE Union

Snow Canyon 3RD PLACE Pine View 4TH PLACE Delta 5TH PLACE **6TH PLACE** Judge

4 A

1ST PLACE Provo 2ND PLACE Payson

Mountain Crest 3RD PLACE Woods Cross 4TH PLACE

Logan 5TH PLACE **6TH PLACE** Bonneville

5A

1ST PLACE Timpanogos

Layton 2ND PLACE Orem 3RD PLACE Skyline 4TH PLACE **5TH PLACE** Hunter **6TH PLACE**

Northridge

WRESTLING:

1 A

1ST PLACE Wayne Panguitch (TIE) Rich 3RD PLACE

4TH PLACE Whitehorse Milford **5TH PLACE 6TH PLACE** Altamont

2A

1ST PLACE Juab 2ND PLACE Millard

South Summit 3RD PLACE



4TH PLACE North Summit

5TH PLACE Beaver 6TH PLACE Duchesne

3A

1ST PLACE Wasatch
2ND PLACE Delta
3RD PLACE Uintah
4TH PLACE Pine View
5TH PLACE Morgan
6TH PLACE Dixie

4A

1ST PLACE Box Elder 2ND PLACE Sky View

3RD PLACE Mountain Crest 4TH PLACE Springville 5TH PLACE Spanish Fork

6TH PLACE Weber

5A

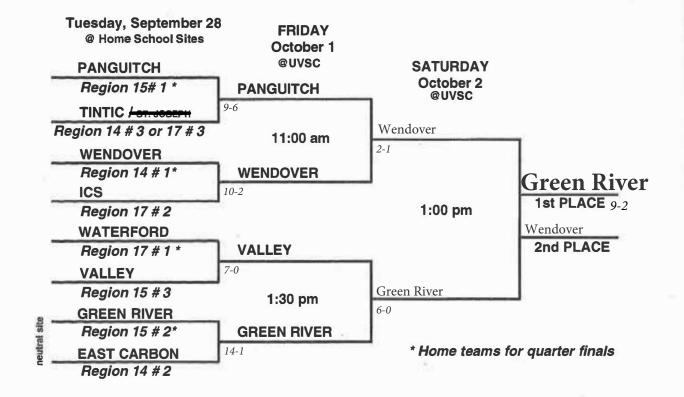
1ST PLACE Layton
2ND PLACE Brighton
3RD PLACE Viewmont
4TH PLACE West Jordan
5TH PLACE Mountain View

6TH PLACE Orem

Baseball - 1A (Fall)

1A BASEBALL 1999






After first round, the team that has been the home team the least number of times will be the home team. If both teams have been the home team, a coin toss will determine the home team will occupy first base dugout unless mutually agreed otherwise.

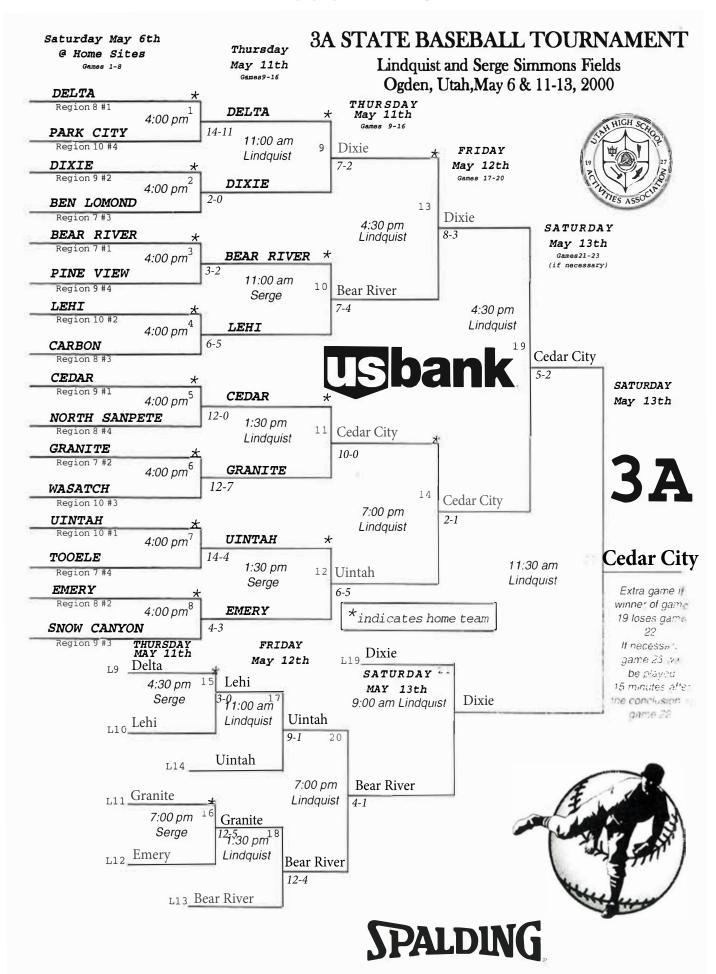




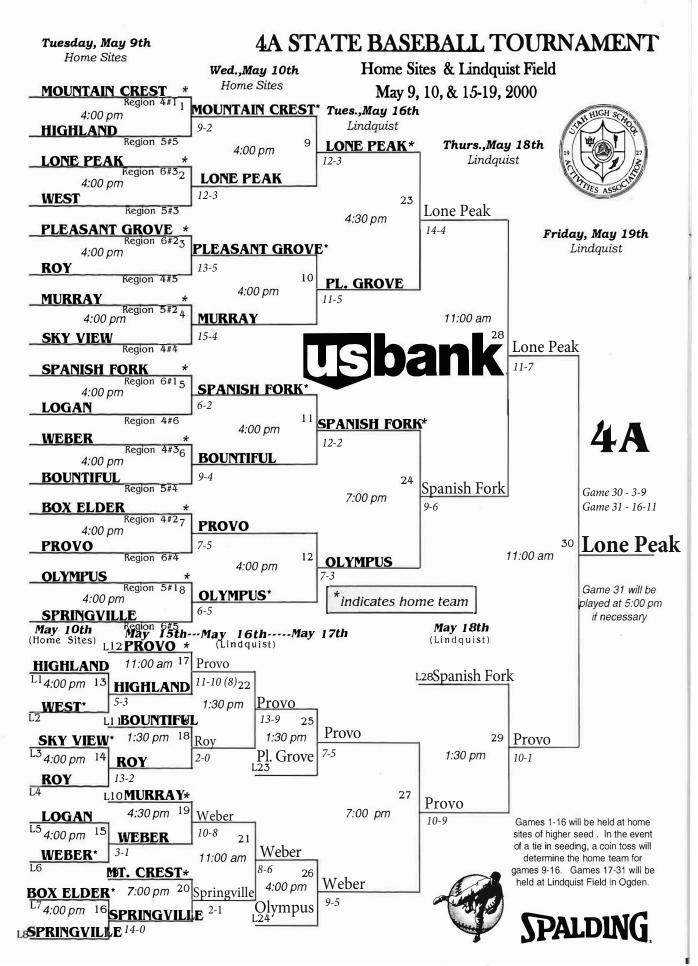
Baseball - 2A




Baseball - 3A




Baseball - 4A




Baseball - 5A



Basketball - Boys 1A

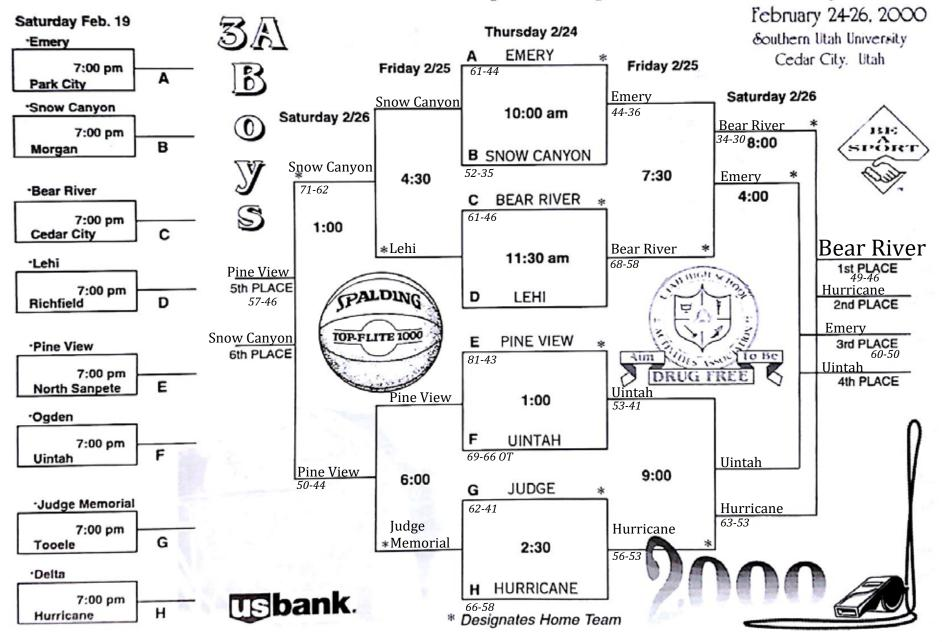


Basketball - Boys 2A



Basketball - Boys 3A

UHSAA State Basketball Championships



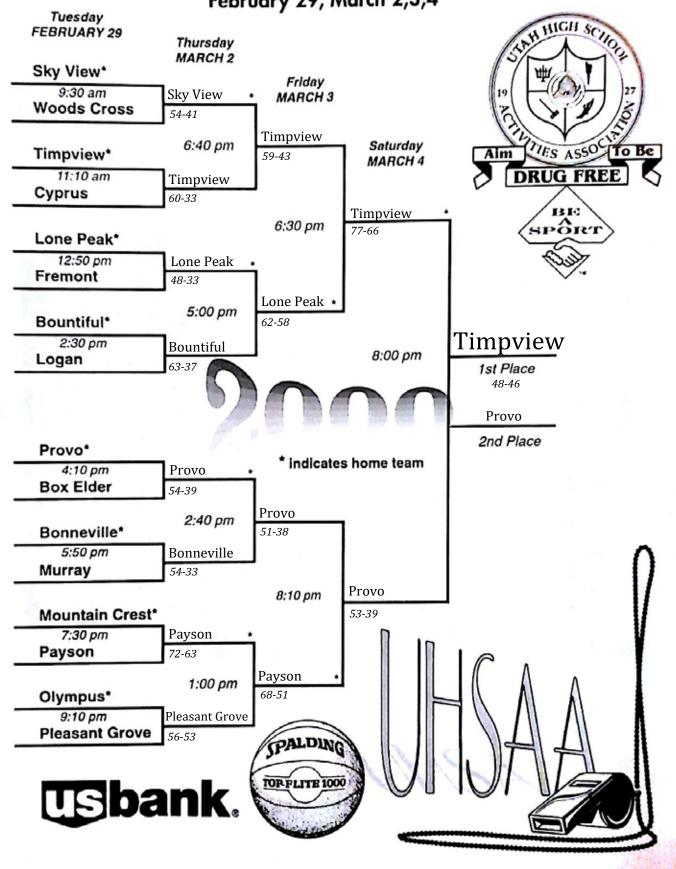


February 19

at Local High &chooks

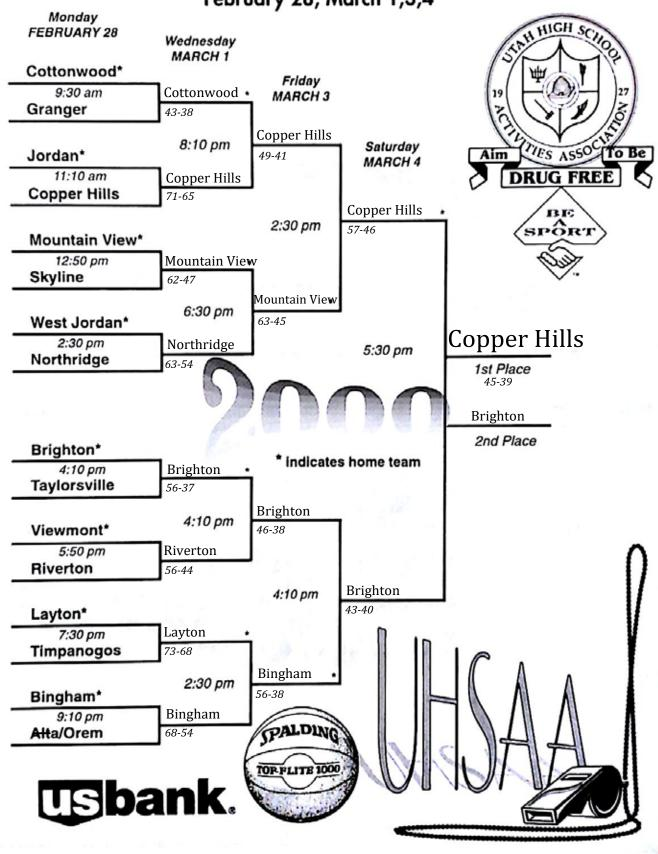
Basketball - Boys 4A

4A Boys State Basketball Championships 2000
Weber State University-Dee Events Center
February 29, March 2,3,4




Basketball - Boys 3A

5A Boys State Basketball Championships 2000 Weber State University-Dee Events Center February 28, March 1,3,4




Basketball - Girls 1A

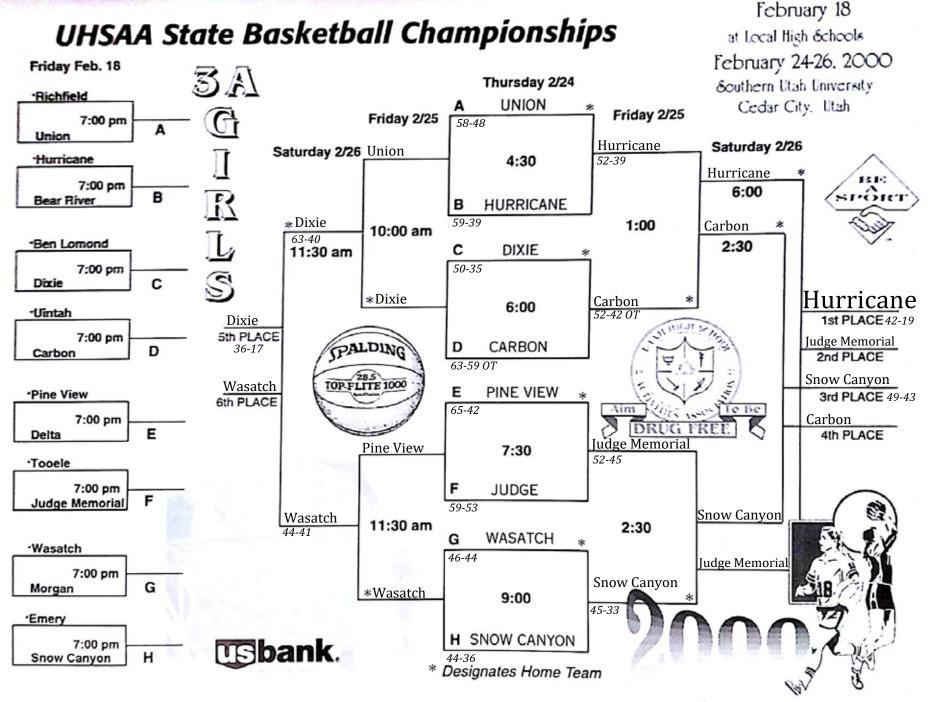




Basketball - Girls 2A

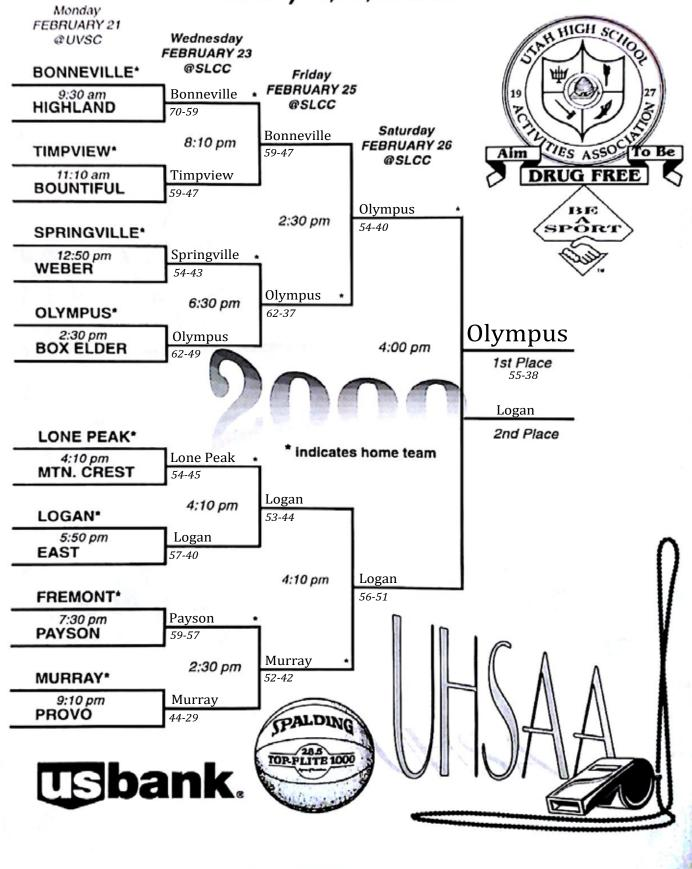


Basketball - Girls 3A



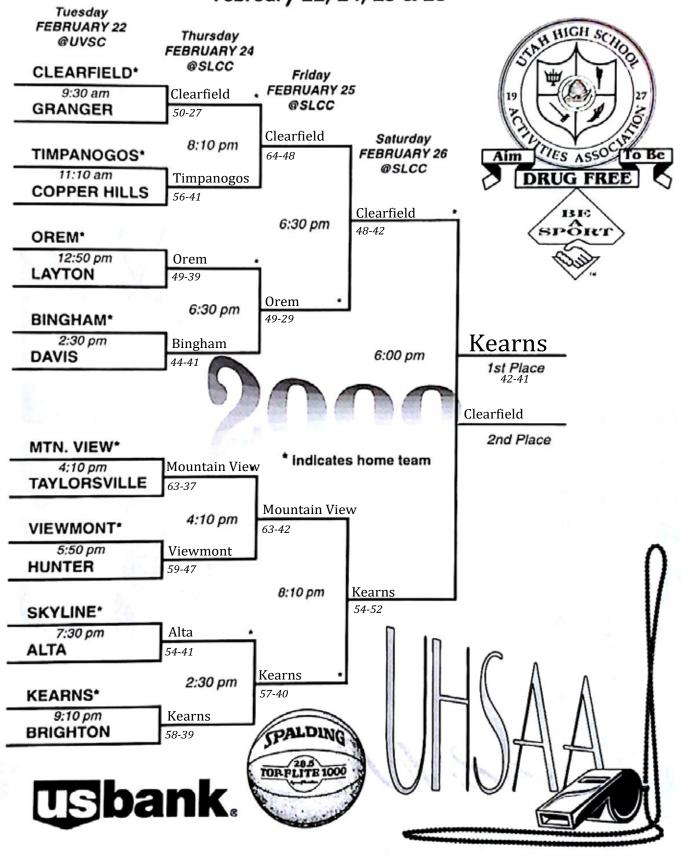
Basketball - Girls 4A

4A Girls State Basketball Championships 2000
Utah Valley State/Salt Lake Community College
February 21, 23, 25 & 26



Basketball - Girls 5A

5A Girls State Basketball Championships 2000 Utah Valley State/Salt Lake Community College February 22, 24, 25 & 26



Cross Country - Boys

1999 Boys' Cross Country Results: Highland High School, October 20



A	SCHOOLS	Score
	Mountain View	29
	Bingham	60
	Orem	83
	Alta	165
	Brighton	170
	Davis	174
	Copper Hills	225
	Kearns	: 251
	Northridge	269
	Taylorsville	272
	Cottonwood	287
	West Jordan	290
	Skyline	307
	Clearfield	316
	Jordan	362

5A Individual	Time
Golden Harper, Orem	15:26.3
Chandler Goodwin, Mountain View	15:44.4
Jeff Bullock, Bingham	15:48.5
Dustin Bybee, Mountain View	15:59.3
Parker Low, Bingham	16:03.9
Brett Andrus, Mountain View	16:07.8
Tyceson Low, Bingham	16:08.7
Andrew Bybec, Mountain View	16:16.1
Brock Call, Mountain View	16:16.7
Byron Peacock, Orem	16:23.6

4A	SCHOOLS	Score
	Provo	63
	American Fork	107
	East	128
	Fremont	144
	Logan	148

4A Individual	Time
Josh Rohatinski. Provo	15:07.2
Seth Pilkington, Roy	15:39.9
Colby Frazier, Spanish Fork	15:50.5
Matt Hansen, East	16:01.6
Romney Stevens, East	16:04.6

Cross Country - Boys

	(4A Continued)			
	Box Elder	165	Joe Bendoski, Provo	16:17
	Timpview		Josh Gunn, Provo	
	Spanish Fork		Shaun Kelly, Box Elder	
*	Mountain Crest		Joseph Sybrowski, Timpview	_
	Woods Cross		Jeff Hunziker, American Fork	
			Jen munziker, American Fork	10.20
	Bountiful			
	Sky View			
	Roy			
	Lone Peak			
	Murray	342		
	Highland	371		
3A	SCHOOLS	Score	3A Individual	Tin
	Wasatch	89	Duncan Lindquist, Judge Memorial	15:45
	Judge Memorial		David Sheeran, Pine View	
	Hurricane		Daniel Powers, Wasatch	
	Cedar City		Topher Barnett, Richfield	
	Richfield		Dan Chundleigh, Park City	
	Pine View		Tony Jones, Hurricane	
	Ogden		Matt Dorton, Lehi	
	Ben Lomond		Joe Cummins, Judge Memorial	
			, , , , , , , , , , , , , , , , , , , ,	
		241	Jimmy Neeway, Judge Memorial	
	Park City		Jimmy Neeway, Judge Memorial	16:48
	Park City Tooelc	275	Jimmy Neeway, Judge Memorial Jayson Despain, Hurricane	16:48
	Park City Tooele Delta	275		16:48
	Park City	275 284 286		16:48
	Park City Tooele Delta	275 284 286 318		16:48
2A	Park City	275 284 286 318		16:48 16:48
2A	Park City		Jayson Despain, Hurricane	16:48 16:48
2A	Park City Tooele Delta Canyon View Morgan Carbon SCHOOLS Granstville		Jayson Despain, Hurricane	16:48 16:48 16:23
2A	Park City Tooele Delta Canyon View Morgan Carbon SCHOOLS Granstville North Sevier		Jayson Despain, Hurricane 2A Individual Kirk Grant, Duchesne Courtney Moon, Duchesne	Ti 16:22 16:44
2A	Park City Tooelc Delta Canyon View Morgan Carbon SCHOOLS Granstville North Sevier Grand County		2A Individual Kirk Grant, Duchesne Courtney Moon, Duchesne Cody Braithwaite, Manti	Ti 16:45
2A	Park City		2A Individual Kirk Grant, Duchesne Courtney Moon, Duchesne Cody Braithwaite, Manti Ben Hamatake, Grantsville	Ti 16:48 16:48 16:2: 16:4: 17:12
2A	Park City		2A Individual Kirk Grant, Duchesne Courtney Moon, Duchesne Cody Braithwaite, Manti Ben Hamatake, Grantsville Chad Bailey, Millard	Tir 16:48 16:48 16:48 16:2: 17:1:2: 17:2:2:
2A	Park City Tooele Delta Canyon View Morgan Carbon SCHOOLS Granstville North Sevier Grand County Duchesne Millard Enterprise		2A Individual Kirk Grant, Duchesne Courtney Moon, Duchesne Cody Braithwaite, Manti Ben Hamatake, Grantsville Chad Bailey, Millard Austen Lefebvre, Grand County	Til 16:48 16:48 16:22 16:4: 17:12 17:22 17:29
2A	Park City Tooele Delta Canyon View Morgan Carbon SCHOOLS Granstville North Sevier Grand County Duchesne Millard Enterprise Juab		ZA Individual Kirk Grant, Duchesne Courtney Moon, Duchesne Cody Braithwaite, Manti Ben Hamatake, Grantsville Chad Bailey, Millard Austen Lefebvre, Grand County Talin Zimmer, North Sevier	Ti16:4816:4816:4816:417:1217:2217:2917:30
2A	Park City Tooele Delta Canyon View Morgan Carbon SCHOOLS Granstville North Sevier Grand County Duchesne Millard Enterprise Juab Juan Diego		2A Individual Kirk Grant, Duchesne Courtney Moon, Duchesne Cody Braithwaite, Manti Ben Hamatake, Grantsville Chad Bailey, Millard Austen Lefebvre, Grand County Talin Zimmer, North Sevier Joey Schmutz, Enterprise	Tii 16:48 Tii 16:22 17:12 17:22 17:23 17:30
2A	Park City Tooele Delta Canyon View Morgan Carbon SCHOOLS Granstville North Sevier Grand County Duchesne Millard Enterprise Juab		ZA Individual Kirk Grant, Duchesne Courtney Moon, Duchesne Cody Braithwaite, Manti Ben Hamatake, Grantsville Chad Bailey, Millard Austen Lefebvre, Grand County Talin Zimmer, North Sevier	Tir16:48 Tir16:2217:1217:2717:3017:3017:40
	Park City Tooele Delta Canyon View Morgan Carbon SCHOOLS Granstville North Sevier Grand County Duchesne Millard Enterprise Juab Juan Diego		ZA Individual Kirk Grant, Duchesne Courtney Moon, Duchesne Cody Braithwaite, Manti Ben Hamatake, Grantsville Chad Bailey, Millard Austen Lefebvre, Grand County Talin Zimmer, North Sevier Joey Schmutz. Enterprise Greg Bosshardt, North Sevier Kody Wasden, North Sevier	Tin 16:48 16:48 16:48 16:2: 17:1: 17:2: 17:2: 17:3: 17:4:
	Park City Tooele Delta Canyon View Morgan Carbon SCHOOLS Granstville North Sevier Grand County Duchesne Millard Enterprise Juab Juan Diego		2A Individual Kirk Grant, Duchesne Courtney Moon, Duchesne Cody Braithwaite, Manti Ben Hamatake, Grantsville Chad Bailey, Millard Austen Lefebvre, Grand County Talin Zimmer, North Sevier Joey Schmutz. Enterprise Greg Bosshardt, North Sevier Kody Wasden, North Sevier	Til. 16:48 Til. 16:48 16:48 16:48 17:12 17:22 17:30 17:40 Til. Til. Til. Til. Til. Til. Til. Til.
	Park City		2A Individual Kirk Grant, Duchesne Courtney Moon, Duchesne Cody Braithwaite, Manti Ben Hamatake, Grantsville Chad Bailey, Millard Austen Lefebvre, Grand County Talin Zimmer, North Sevier Joey Schmutz. Enterprise Greg Bosshardt, North Sevier Kody Wasden, North Sevier Kody Wasden, North Sevier 1A Individual Manuel Chavez, Saint Joseph	Tii 16:48 Tii 16:48 16:48 16:48 17:12 17:22 17:29 17:30 17:44 Tii 16:38
	Park City		2A Individual Kirk Grant, Duchesne Courtney Moon, Duchesne Cody Braithwaite, Manti Ben Hamatake, Grantsville Chad Bailey, Millard Austen Lefebvre, Grand County Talin Zimmer, North Sevier Joey Schmutz. Enterprise Greg Bosshardt, North Sevier Kody Wasden, North Sevier Kody Wasden, North Sevier 1A Individual Manuel Chavez, Saint Joseph Seth Steed, Escalante	Tin 16:48 16:48 16:48 16:22 17:12 17:22 17:30 17:40 17:44 16:38 16:49
	Park City Tooele Delta Canyon View Morgan Carbon SCHOOLS Granstville North Sevier Grand County Duchesne Millard Enterprise Juab Juan Diego SCHOOLS Saint Joseph Valley Dugway		2A Individual Kirk Grant, Duchesne Courtney Moon, Duchesne Cody Braithwaite, Manti Ben Hamatake, Grantsville Chad Bailey, Millard Austen Lefebvre, Grand County Talin Zimmer, North Sevier Joey Schmutz, Enterprise Greg Bosshardt, North Sevier Kody Wasden, North Sevier Kody Wasden, North Sevier 1A Individual Manuel Chavez, Saint Joseph Seth Steed, Escalante Layne Erickson, Dugway	Tin 16:48 16:48 16:48 16:22 17:12 17:22 17:30 17:36 17:40 16:38 16:49 16:52
	Park City Tooele Delta Canyon View Morgan Carbon SCHOOLS Granstville North Sevier Grand County Duchesne Millard Enterprise Juab Juan Diego SCHOOLS Saint Joseph Valley Dugway Waterford		2A Individual Kirk Grant, Duchesne Courtney Moon, Duchesne Cody Braithwaite, Manti Ben Hamatake, Grantsville Chad Bailey, Millard Austen Lefebvre, Grand County Talin Zimmer, North Sevier Joey Schmutz. Enterprise Greg Bosshardt, North Sevier Kody Wasden, North Sevier Kody Wasden, North Sevier 1A Individual Manuel Chavez, Saint Joseph Seth Steed, Escalante Layne Erickson, Dugway Joel Reed, Saint Joseph	Til. 16:48 Til. 16:48 16:48 16:48 17:12 17:29 17:30 17:40 Til. 16:30 16:49 16:55 17:10
	Park City Tooele Delta Canyon View Morgan Carbon SCHOOLS Granstville North Sevier Grand County Duchesne Millard Enterprise Juab Juan Diego SCHOOLS Saint Joseph Valley Dugway Waterford Panguitch		2A Individual Kirk Grant, Duchesne Courtney Moon, Duchesne Cody Braithwaite, Manti Ben Hamatake, Grantsville Chad Bailey, Millard Austen Lefebvre, Grand County Talin Zimmer, North Sevier Joey Schmutz. Enterprise Greg Bosshardt, North Sevier Kody Wasden, North Sevier Kody Wasden, North Sevier Layne Erickson, Dugway Joel Reed, Saint Joseph Nick McKay, Saint Joseph	Tin 16:48 Tin 16:48 16:48 16:48 17:12 17:22 17:29 17:30 17:40 17:44 Tin 16:38 16:49 16:52 17:16 17:18
	Park City Tooele Delta Canyon View Morgan Carbon SCHOOLS Granstville North Sevier Grand County Duchesne Millard Enterprise Juab Juan Diego SCHOOLS Saint Joseph Valley Dugway Waterford Panguitch Whitehorse		2A Individual Kirk Grant, Duchesne Courtney Moon, Duchesne Cody Braithwaite, Manti Ben Hamatake, Grantsville Chad Bailey, Millard Austen Lefebvre, Grand County Talin Zimmer, North Sevier Joey Schmutz, Enterprise Greg Bosshardt, North Sevier Kody Wasden, North Sevier Kody Wasden, North Sevier Layne Erickson, Dugway Joel Reed, Saint Joseph Nick McKay, Saint Joseph Matt Loffredo, Saint Joseph	Tin 16:48 16:48 16:48 16:22 17:12 17:22 17:30 17:40 17:40 16:38 16:49 16:52 17:10 17:20
	Park City Tooele Delta Canyon View Morgan Carbon SCHOOLS Granstville North Sevier Grand County Duchesne Millard Enterprise Juab Juan Diego SCHOOLS Saint Joseph Valley Dugway Waterford Panguitch Whitehorse Escalante		ZA Individual Kirk Grant, Duchesne Courtney Moon, Duchesne Cody Braithwaite, Manti Ben Hamatake, Grantsville Chad Bailey, Millard Austen Lefebvre, Grand County Talin Zimmer, North Sevier Joey Schmutz, Enterprise Greg Bosshardt, North Sevier Kody Wasden, North Sevier Kody Wasden, North Sevier Layne Erickson, Dugway Joel Reed, Saint Joseph Nick McKay, Saint Joseph Matt Loffredo, Saint Joseph Bud Hancock, Wendover	Tii
	Park City Tooele Delta Canyon View Morgan Carbon SCHOOLS Granstville North Sevier Grand County Duchesne Millard Enterprise Juab Juan Diego SCHOOLS Saint Joseph Valley Dugway Waterford Panguitch Whitehorse		2A Individual Kirk Grant, Duchesne Courtney Moon, Duchesne Cody Braithwaite, Manti Ben Hamatake, Grantsville Chad Bailey, Millard Austen Lefebvre, Grand County Talin Zimmer, North Sevier Joey Schmutz, Enterprise Greg Bosshardt, North Sevier Kody Wasden, North Sevier Kody Wasden, North Sevier Layne Erickson, Dugway Joel Reed, Saint Joseph Nick McKay, Saint Joseph Matt Loffredo, Saint Joseph	Tir 16:48 Tir 16:48 16:48 17:12 17:22 17:29 17:30 17:49 Tir 16:38 16:49 16:52 17:16 17:18 17:20 17:30 17:30



Cross Country - Boys

BOYS CROSS COUNTRY CHAMPIONSHIPS

CLASS 5-A Team Results

1, Mountain View 29. 2, Bingham 60. 3, Orem 83. 4, Alta 165. 5, Brighton 170. 6, Davis 174. 7, Copper Hills 225. 8, Kearns 251. 9, Northridge 269. 10, Taylorsville 272.

Individual Results

1, Golden Harper, Orem, 15:26. 2, Chandler Goodwin, Mtn. View, 15:44. 3, Jeff Bullock, Bingham, 15:48. 4, Dustin Bybee, Mtn. View, 15:59. 5, Parker Low, Bingham, 16:03. 6, Brett Andrus, Mtn. View, 16:07. 7, Tyceson Low, Bingham, 16:08. 8, Andrew Bybee, Mtn. View, 16:16. 9, Brock Call, Mtn. View, 16:16. 10, Byron Peacock, Orem, 16:23. 11, Shaun Vernon, Skyline, 16:30. 12, Justin King, Davis, 16:31. 13, Christopher Dillon, Jordan, 16:34. 14, Karl Seibach, Mtn. View, 16:36. 15, Scott Faldmo, Davis, 16:39.

CLASS 4-A Team Results

1, Provo 63. 2, American Fork 107. 3, East 128. 4, Fremont 144. 5, Logan 148. 6, Box Elder 165. 7, Timpview 167. 8, Spanish Fork 217. 9, Mountain Crest 241. 10, Woods Cross 265.

Individual Results

1, Josh Rohatinsky, Provo, 15:07. 2, Seth Pilkington, Roy, 15:30. 3, Colby Frazier, Spanish Fork, 15:50. 4, Matt Hansen, East, 16:01. 5, Romney Stevens, East, 16:04. 6, Joe Bendoski, Provo, 16:17. 7, Josh Gunn, Provo, 16:18. 8, Shaun Kelly, Box Elder, 16:19. 9, Joseph Sybrowski, Timpview, 16:19. 10, Jeff Hunzicker, American Fork, 16:20. 11, Rob Clark, Woods Cross, 16:35. 12, Jay Wentz, American Fork, 16:37. 13, Ryan Ortega, Fremont, 16:38. 14, Ryan Green, Logan, 16:38.

CLASS 3-A Team Results

1, Wasatch 89. 2, Judge Memorial 92. 3, Hurricane 93. 4, Cedar City 101. 5, Richfield 122. 6, Pine View 122. 7, Ogden 168. 8, Ben Lomond 176. 9, Park City 241. 10, Tooele 275.

Individual Results

1, Duncan Lindquist, Judge, 15:45. 2, David Sheeran, Pine View, 15:46. 3, Daniel Powers, Wasatch, 16:13. 4, Topher Barnett, Richfield, 16:33. 5, Dan Chundleigh, Park City, 16:34. 6, Tony Jones, Hurricane, 16:37. 7, Matt Dorton, Lehi, 16:47. 8, Joe Cummins, Judge, 16:47. 9, Jimmy Neeway, Judge, 16:48. 10, Jayson Despain, Hurricane, 16:48. 11, Seth Gubler, Hurricane, 16:49. 12, Tom Jensen, Bear River, 16:50. 13, Curt Adams, Wasatch, 16:53. 14, Denver Cook, Ogden, 16:54. 15, Nathan Richards, Ben Lomond, 16:59.

CLASS 2-A Team Results

1, Grantsville 60. 2, North Sevier 72. 3, Grand 75. 4, Duchesne 81. 5, Millard 94. 6, Enterprise 114. 7, Juab 180. 8, Juan Diego 208.

Individual Results

1, Kirk Grant, Duchesne, 16:22. 2, Courtney Moon, Duchesne, 16:43. 3, Cody Braithwaite, Manti, 17:12. 4, Ben Hamatake, Grantsville, 17:27. 5, Chad Bailey, Millard, 17:27. 6, Austen Lefebvre, Grand, 17:29. 7, Talin Zimmer, North Sevier, 17:30. 8, Joey Schmutz, Enterprise, 17:37. 9, Greg Bosshardt, North Sevier, 17:40. 10, Kody Wasden, North Sevier, 17:45. 11, Chuck Francis, Grand, 17:48. 12, James Frampton, Grantsville, 17:50. 13, Gilbert Rowley, Monticello, 18:01. 14, Jon Brown, Grantsville, 18:07. 15, Matt French, Grand, 18:12.

CLASS 1-A Team Results

1, St. Joseph 26. 2, Valley 60. 3, Dugway 69. 4, Waterford 127. 5, Panguitch 138. 6, Whitehorse 158. 7, Escalante 175. 8, Wasatch Academy 201. 9, Green River 210. 10, Altamont 264.

Individual Results

1, Manuel Chavez, St. Joseph, 16:38. 2, Seth Steed, Escalante, 16:49. 3, Layne Erickson, Dugway, 16:52. 4, Joel Reed, St. Joseph, 17:16. 5, Nick McKay, St. Joseph, 17:18. 6, Matt Loffredo, St. Joseph 17:26. 7, Bud Hancock,

Wendover, 17:30. 8, Toby Sorensen, Valley, 17:33. 9, Koda Livingston, Milford, 17:43. 10, Charlie Crosby, Valley, 17:51. 11, John Corwine, Dugway, 17:56. 12, D.J. Oyler, St.

Joseph, 17:58. 13, Jordon Boyd, Green River, 18:04. 14, Joseph Sorensen, Valley, 18:06. 15, Skyler Dalton, Pauguitch, 18:07.



Cross Country - Girls

1999 Girls' Cross Country Results: Highland High School, October 20 5A SCHOOLS 5A Individual Time Bingham19 Laura Zeigle, Bingham 17:41.0 Mountain View 103 Davis 104 Tiffany Strickland, Mountain View 18:53.9 Orem120 Copper Hills213 Emily King, Davis 19:14.1 Charity Catmull, Bingham 19:15.7 Stephanie Bierwolf, Viewmont 19:21.9 Layton......256 Kristen Coombs, Layton 19:27.1 Northridge321 4A SCHOOLS 4A Individual Mountain Crest81 Provo100 American Fork......161 Christi Howell, Spanish Fork 19:01.7 Lone Peak 171 Highland 180 Bountiful.....247 Sharee Hatch, Mountain Crest 19:28.3 Spanish Fork254 3A SCHOOLS 3A Individual Kine Bjerga, Canyon View 19:02.2 Canyon View59 Alisha Bezanson, Cedar City 19:21.2 Pine View 106

Cross Country - Girls

	North Sanpete	158	Holli Lewis, Bear River	19:58.9
	Delta	161	Stephanie Hart, Cedar City	20:02.5
	Richfield	203	Maegan Schmutz, Cedar City	20:08.4
	Park City	207	Rachel Pruett, Canyon View	20:16.4
	Wasatch		Misha Everett, Pine View	20:18.1
	Hurricane	243	Emily Prestwich, Cedar City	20:22.3
	Judge Memorial	249	Nikki Luce, Emery	
	Ogden			
	Ben Lomond			
	Bear River			
	Tooele			
2A	SCHOOLS	Score	2A Individual	Time
	Monticello	19	Rena Williams, Beaver	20:07.3
	Grantsville	44	Marilyn Harris, Monticello	20:46.2
	San Juan	83	Tori Edwards, Parowan	20:56.
	South Sevier	115	Kerri Randall, Monticello	21:28.8
	North Summit		Hannah Wight, Duchesne	21:52.7
	North Sevier	131	Hayley Boyle, Monticello	
	Enterprise	167	Julianna Redd, Monticello	
			Traci Millward, Grantsville	22:39.9
			Rachel Pectol, Grantsville	22:43.3
			Jamie Richardson, Manti	22:46.
1A 9	SCHOOLS	Points	1A Individual	Time
	Wayne	18	Nessa Blackburn, Wayne	20:34.9
	Waterford		Amanda Pace, Wayne	
	Panguitch		Amada Chavez, Saint Joseph	
	Saint Joseph		Brooke Hiskey, Wayne	
	Dugway		Nancy Ellett. Wayne	
	Valley		Suzanne Ellett, Wayne	
	West Desert		Maxie Miller, Panguitch	
	Whitehorse	183	Kali Taylor. Wayne	
	Altamont	190	Bobbi Tillotson, Waterford	
			Tricia Holmes, Waterford	

Cross Country - Girls

GIRLS CROSS COUNTRY CHAMPIONSHIPS

CLASS 5-A Team results

1, Bingham 19. 2, Mountain View 103. 3, Davis 104. 4, Grem 120. 5, Cottonwood 139. 6, Copper Hills 213. 7, Brighton 225. 8, Alta 234. 9, Viewmont 238. 10, Layton 256. Individual Results

1, Laura Zeigle, Bingham, 17:41. 2, Jackie Zeigle, Bingham, 18:49. 3, Tiffany Strickland, Mountain View, 18:53. 4, Jess Winter, Bingham, 18:54. 5, Lisa Paxton, Bingham, 19:10. 6, Emily King, Davis, 19:14. 7, Charity Catmull, Bingham, 19:15. 8, Stephanie Bierwolf, Viewmont, 19:21. 9, Kathrine Anderson, Davis, 19:26. 10, Kristen Coombs, Layton, 19:27.

11, Vanessa Barnes, Copper Hills, 19:29. 12, Amanda Archuleta, Orem, 19:30. 13, Stacie Grover, Bingham, 19:31. 14, Jenny Gustavson, Alta, 19:39. 15, Amber Harper, Orem, 19:41.

CLASS 4-A Team Results

Provo 100. 5, American Fork 161. 6, Lone Peak 171. 7, Highland 180. 8, Bountiful 247. 9, tie, Box Elder and Spantsh Fork, 254.

Individual Results
1, Phebe Ko, East, 18:45. 2, Michelle Hatch, Mountain Crest, 18:46. 3, Tara Dunn, Spanish Fork, 18:48. 4, Heidi Bouwhuis, Fremont. 18:53. 5, Christi Howell, Spanish Fork, 19:01. 6, Sheena Curtis, Mountain Crest, 19:13. 7, Kassi Anderson, Provo, 19:24. 8, Sarah Bugden, East, 19:26. 9, Sharee Hatch, Mountain Crest, 19:28. 10, Jamie Stubbs, Fremont, 19:31. 11, Shauna Glade, Bountiful, 19:32. 12, Elise Greenwood, American Fork, 19:36. 13, Amy Taylor, Provo, 19:49. 14, Jennifer Morris, East, 20:11. 15,

CLASS 3-A Team Results

1, Cedar City 33. 2, Canyon View 59. 3, Pine View 106. 4, North Sanpete 158. 5, Delta 161. 6, Richfield 203. 7, Park City 207. 8, Wasatch 218. 9, Hurricane 243. 10, Judge Memorial 249.

Individual Results

1, Kine Bjerga, Canyon View, 19:02. 2, Alisha

Bezanson, Cedar City, 19:21. 3, Amy Beutler, Ben Lomond, 19:49. 4, Holli Lewis, Bear River, 19:58. 5, Stephanie Hart, Cedar City, 20:02. 6, Maegan Schmutz, Cedar City, 20:08. 7, Rachel Pruett, Canyon View, 20:16. 8, Micha Everett, Pine View, 20:18. 9, Emily Prestwich, Cedar City, 20:22. 10, Nikki Luce, Emery, 20:42. 11, Lorien Proctor, Canyon View, 20:43. 12, Ashlee Davis, Cedar City, 20:44. 13, Magan Williams, Canyon View, 20:51. 14, Kylara Papenfuss, North Sanpete, 20:51. 15, Alyssa Cunningham, Pine View, 20:53.

CLASS 2-A Team Results

 Monticello 19. 2, Grantsville 44. 3, San Juan 83. 4, South Sevier 115. 5, North Summit 121. 6, North Sevier 131. 7, Enterprise 167.

Individual Results

1, Rena Williams, Beaver, 20:07. 2, Marilyn Harris, Monticello 20:46. 3, Tori Edwards, Parowan, 20:56. 4, Kerri Randall, Monticello. 21:28. 5, Hannah Wight, Duchesne. 21:52. 6, Haley Boyle, Monticello, 22:00. 7, Julianna Redd. Monticello, 22:12. 8, Traci Millward, Grantsville, 22:39. 9, Rachel Pectol, Grantsville, 22:43. 10, Jamie Richardson, Manti, 22:46.11, Shannon Cook, San Juan, 22:46. 12, Kate Robinson, Millard, 22:48. 13, Jamie Lyster, Manti, 22:49. 14, Kyra Cox, Grantsville, 22:54. 15, Elinor Skouson, Monticello, 22:57.

CLASS 1-A Team Results

 Wayne 18. 2. Waterford 64. 3, Panguitch 85. 4. St. Joseph 139. 5, Dugway 168. 6, Valley 172. 7, West Desert 181. 8, Whitehorse 183. 9. Altamont 190.

Individual Results

1, Nessa Blackburn, Wayne, 20:34. 2, Amanda Pace, Wayne, 20:58. 3, Amanda Chavez, St. Joseph, 21:08. 4, Brooke Hiskey, Wayne, 21:09. 5, Nancy Ellett, Wayne, 21:14. 6, Suzanne Ellett, Wayne, 21:34. 7, Maxie Miller, Panguitch, 21:54. 8, Kali Taylor, Wayne, 21:57. 9, Bobbi Tillotson, Waterford, 21:57. 10, Tricia Holmes, Waterford, 21:58.11, Jennifer Jopling, Waterford, 21:58. 12, Ethelene John, Whitehorse, 22:21. 13, Holly Hulet, Panguitch, 22:42. 14, Brittney Hiskey, Wayne, 23:11. 15, Lix DelaTorres, Dugway, 23:12.



Andrea Chugg, Fremont, 20:14.

Drill - 1A, 2A & 3A

2000 UHSAA State Drill Competitions 1A, 2A, 3A DRILL TEAM CHAMPIONS Final Results

1A MILITARY		
T-1st	Bryce Valley	
T-1st	Milford	
3rd	Piute	
4th	Altamont	
5th	Tabiona	

2A MILITARY		
1st	Juab	
2nd	Manti	
3rd	North Summit	
4th	Kanab	
5th	Parowan	

3A MILITARY		
1st	Uintah	
2nd	Dixie	
3rd	Bear River	
4th	Morgan	
5th	Ogden	

1A PROP		
1st	Milford	
2nd	Piute	
3rd	Panguitch	

2A PROP		
1st	Millard	
2nd	Parowan	
3rd	Juab	
4th	South Sevier	
5th	North Summit	

3A PROP		
1st	Uintah	
2nd	Canyon View	
3rd	Snow Canyon	
4th	Union	
5th	Dixie	

1A DANCE		
1st	Milford	
2nd	Panguitch	
3rd	Tabiona	
4th	Bryce Valley	
5th	Piute	

2A DANCE		
1st	Millard	
2nd	Manti	
3rd	Parowan	
T-4th	Juab	
T-4th	Kanab	

	3A DANCE	
1st	Ogden	
2nd	Snow Canyon	
3rd	Bear River	
4th	Dixie	
5th	Canyon View	

	1A NOVELTY		
1st	Panguitch		
2nd	Bryce Valley		
3rd	Tabiona		
4th	Rich		
5th	Altamont		

2A NOVELTY		
1st	Millard	
2nd	Manti	
3rd	North Summit	
4th	Kanab	
5th	Grand County	

3A NOVELTY	
1st	Uintah
2nd	Ogden
3rd	North Sanpete
4th	Pine View
5th	Richfield

1A OVERALL	
1st	Milford
2nd	Panguitch
3rd	Bryce Valley
4th	Piute
5th	Tabiona

2A OVERALL	
1st	Millard
2nd	Manti
3rd	Juab
4th	Parowan
5th	North Summit

3A OVERALL	
1st	Uintah
2nd	Ogden
3rd	Dixie
T-4th	Bear River
T-4th	Snow Canyon

Drill - 4A & 5A

2000 UHSAA State Drill Competitions 4A, 5A DRILL TEAM CHAMPIONS Final Results

4A MILITARY	
1st	Box Elder
2nd	Bountiful
3rd	Logan
4th	Weber
5th	Woods Cross

4A PROP	
1st	Timpview
2nd	Logan
3rd	Spanish Fork
4th	Cyprus
5th	Weber

4A DANCE	
1st	Cyprus
2nd	Box Elder
3rd	Bountiful
4th	Fremont
5th	Logan

4A NOVELTY	
1st	Timpview
2nd	Spanish Fork
T-3rd	Box Elder
T-3rd	Bountiful
5th	Sky View

4A OVERALL	
1st	Box Elder
2nd	Timpview
3rd	Bountiful
4th	Logan
5th	Cyprus

	5A MILITARY	
1st	Hillcrest	
2nd	Bingham	
3rd	Brighton	
T-4th	Hunter	
T-4th	Northridge	

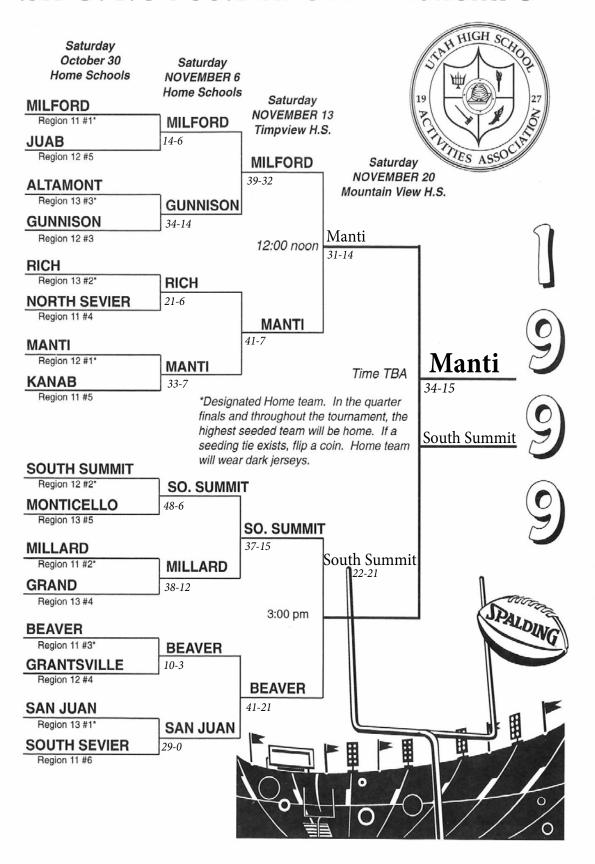
5A PROP	
T-1st	Hillcrest
T-1st	Northridge
3rd	Bingham
4th	Davis
5th	Alta

	5A DANCE	
1st	Brighton	
2nd	Northridge	
3rd	Hillcrest	
T-4th	Bingham	
T-4th	Hunter	

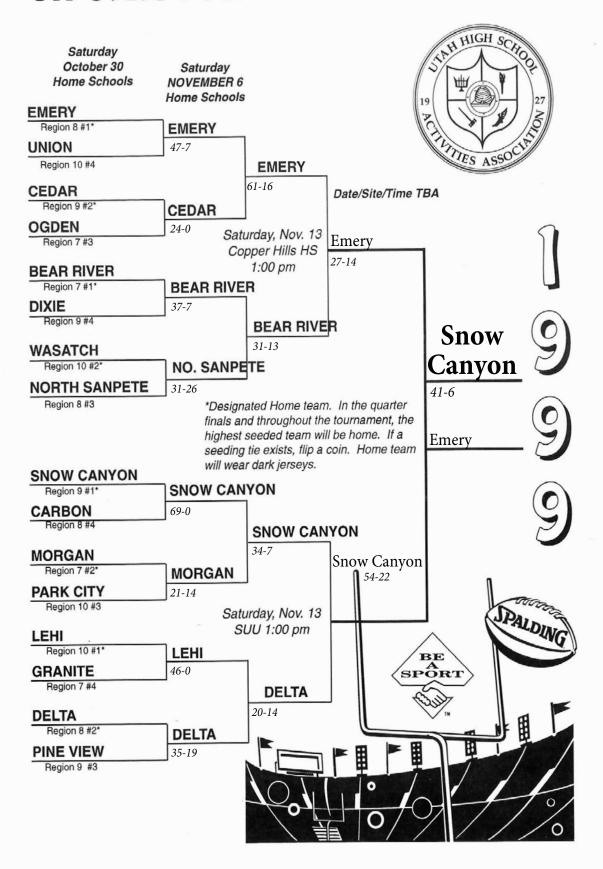
5A NOVELTY		
1st	Brighton	
2nd	Hunter	
3rd	Alta	
4th	Layton	
5th	Taylorsville	

5A OVERALL		
1st	Brighton	
2nd	Hillcrest	
3rd	Northridge	
4th	Bingham	
5th	Hunter	

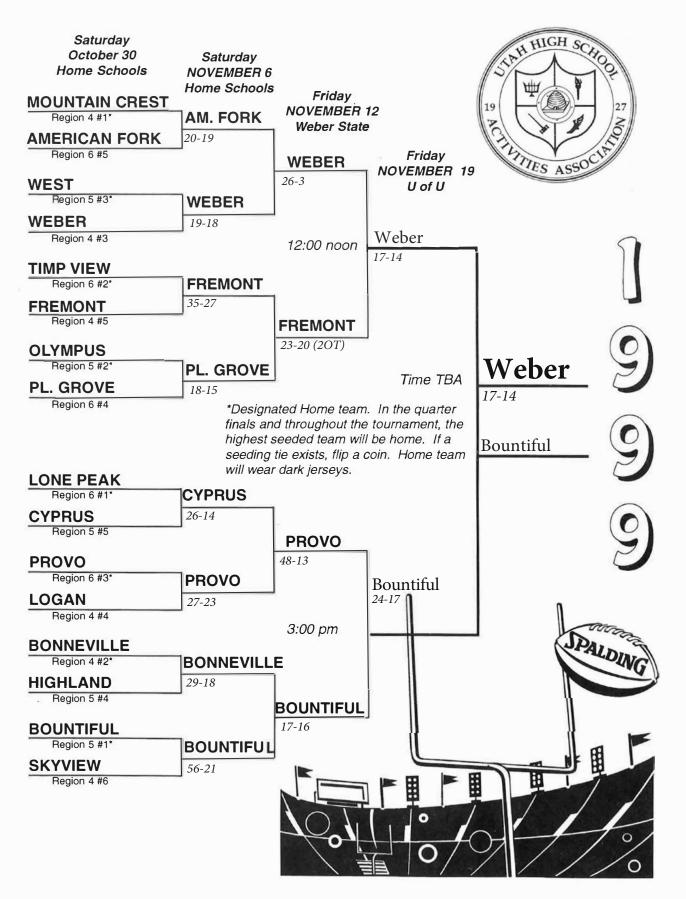
Football - 2A



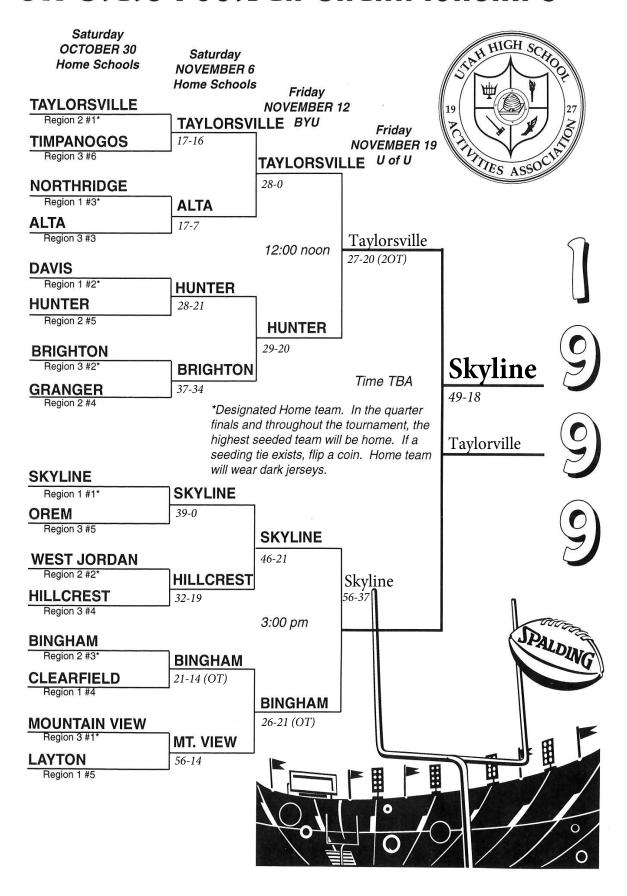
Football - 3A



Football - 4A



Football - 5A





Golf - 1A (Spring)

2000 1A Golf Championship

Palisades State Park Golf Course - Sterling, Utah

Team Scores

Waterford	333
St. Joseph	347
Intermountain Christian	357
Green River	371
Wasatch Academy	374
Layton Christian	405
Rich	410
East Carbon	410
	St. Joseph Intermountain Christian Green River Wasatch Academy Layton Christian

Individual Scores

Medalist	Matt Zullo	75	- West Ridge Academy
2nd	Andrew Alvarez	78	- St. Joseph
3rd	Brandon Martindale	79	- Waterford

T-4th Mike Dodd 81 - Wasatch Academy

T-4th Austin Stewart 81 - Intermountain Christian

Golf - 2A (Spring)

2000 2A Golf Championship

Palisades State Park Golf Course - Sterling, Utah

Team Scores

1st	Juab	319
2nd	Grand County	331
3rd	San Juan	331
4th	Rowland Hall	332
5th	North Summt	347
6th	North Sevier	353
7th	Kanab	357
8th	Grantsville	384
9th	Beaver	389

Individual Scores

Medalist	Nathan Olsen	72	- North Summit
2nd	Jake Jones	76	- Juab
3rd	Brandon Powell	77	- San Juan
4th	Brad Ankrum	78	- Grand County
T-5th	Nate Bergsma	79	- Rowland Hall
T-5th	Brett Black	79	- North Summit
T-5th	Seth Hallows	79	- North Sevier

Golf - 3A

1999 3A Golf Championship

Jeremy Ranch Golf & Country Club - Park City, Utah

Team Scores

III JCOI	00	
1st	Delta	311
2nd	Park City	313
3rd	Pine View	317
4th	Ogden	326
5th	Carbon	331
6th	Uintah	334
7th	Dixie	337
8th	Richfield	339
9th	Ben Lomond	343
10th	Judge Memorial	349
11th	Tooele	351
12th	Snow Canyon	354

Individual Scores

Medalist	Pete Stone	74*	- Judge Memorial *won in Playoff
2nd	Todd Francis	74	- Park City
T-3rd	Danny Lopez	75	- Delta
T-3rd	Gaydon Leavitt	75	- Pine View
T-5th	Darrin Railsback	76	- Carbon
T-5th	Casey Fowles	76	- Delta
T-7th	Dave Shelley	77	- Delta
T-7th	Jed Milne	77	- Pine View
T-7th	Jake Ellison	77	- Snow Canyon

Final Team Scores

1, Delta 311. 2, Park City 313. 3, Pine View 317. 4, Ogden 326. 5, Carbon 331. 6, Uintah 334. 7, Dixie 337. 8, Richfield 339. 9, Ben Lomond 343. 10, Judge 349. 11, Tooele 351. 12, Snow Canyon 354.

Top Individuals

1, (tie) Pete Stone, Judge Memorial; Todd Francis, Park City, 74. 3, (tie) Danny Lopez, Delta; Gaydon Leavitt, Pine View, 75. 6, (tie) Darrin Railsback, Carbon; Casey Fowles, Delta, 76. 8, (tie) Dave Shelley, Delta; Jed Milne, Pine View; Jake Ellison, Snow Canyon, 77. 11, (tie) Ryan Whitney, Ben Lomond; David Cox, Ogden; Casey Crouch, Park City; Jaime Richards, Park City. 15, (tie) Ryan Pinedo, Carbon; Dustin Simons, Park City; Clint Melling, Canyon View, 79.



Golf - 4A

1999 4A Golf Championship

Old Mill Golf Course - Holladay, Utah

Team Scores

1st	Lone Peak	299
2nd	Fremont	311
3rd	Springville	312
4th	Sky View	315
5th	Timpview	316
6th	Mountain Crest	317
7th	Highland	322
8th	Box Elder	323
9th	Spanish Fork	325
10th	East	328

Individual Scores

Medalist	Dallas Dorton	68	- Lone Peak
2nd	Jarrad Kipper	72	- Fremont
T-3rd	Blair Smith	74	- Lone Peak
T-3rd	John Sayer	74	- Springville
T-3rd	Jeff Pickering	74	- Springville
T-6th	Jared Humphries	75	- Fremont
T-6th	Jake Blair	75	- Sky View
T-6th	Eric Baertsch	75	- Highland
T-9th	Cody Hunt	76	- Box Elder
T-9th	Ryan Redford	76	- Timpview

Team Scores

1, Lone Peak 299. 2, Fremont 311. 3, Springville 312. 4, Sky View 315. 5, Timpview 316. 6, Mountain Crest 317. 7, Highland 322. 8, Box Elder 323. 9, Spanish Fork 325. 10, East 328. 11, (tie) Bountiful, Provo 329. 13, (tie) Bonneville 331. 14, Murray 335. 15, Weber 338. 16, West 341.

Individual Scores

1, Dallas Dorton (Lone Peak) 68. 2, Jarrad Kipper (Fremont) 72. 3, (tie) Blair Smith (Lone Peak), John Sayer (Springville) and Jeff Pickering (Springville) 74. 6, (tie) Jared Humphries (Fremont), Jake Blair (Sky View) and Eric Baertsch (Highland) 75. 9, (tie) Cody Hunt (Box Elder), Ryan Redford (Timpview) and Neal Barth (Bountiful) 76. 12, (tie) Justin Sorenson (Spanish Fork), Jordan Pearce (Box Elder) and Dax Olsen (Mountain Crest) 77. 15, (tie) Annie Thurman (Lone Peak), Nate Bullen (West) and Curtis Allman (Springville) 78.



Golf - 5A

1999 5A Golf Championship

Thanksgiving Point Golf Course - Lehi, Utah

Team Scores

1st	Davis	304
2nd	Cottonwood	305
3rd	West Jordan	309
4th	Northridge	325
5th	Viewmont	327
6th	Skyline	332
7th	Orem	333
T-8th	Alta	336
T-8th	Taylorsville	336
10th	Hillcrest	340

Individual Scores

Medalist	Daniel Summerhays	71	- Davis
T-2nd	Clay Ogden	73	- Davis
T-2nd	Nicole Newren	73	- Cottonwood
4th	Luke Swilor	74	- Alta
T-5th	Taylor Layton	75	- Cottonwood
T-5th	Adam Epson	75	- West Jordan
T-7th	Stephen Newren	76	- Cottonwood
T-7th	Greg Buckway	76	- West Jordan
T-9th	Tyler Hamilton	77	- Orem
T-9th	Justin Copier	77	- Skyline
T-9th	Grier Hattfeild	77	- West Jordan

Final Team Scores

1, Davis 304. 2, Cottonwood 305. 3, West Jordan 309. 4, Northridge 325. 5, Viewmont 327. 6, Skyline 331. 7, Orem 333. 3, (tie) Alta and Taylorsville 336. 10, Hillcrest 340. 11, Brighton 343. 12, Bingham 347. 13, Timpanogos 351. 14, Riverton 354. 15, Copper Hills 364.

Top Individual Finishers

1, Daniei Summerhays, Davis, 71. 2, (tie) Nicole Newren, Cottonwood; Clay Ogden, Davis, 73. 4, Luke Swilor, Alta. 74. 5, (tie) Taylor Layton, Cottonwood; Adam Epson, West Jordan, 75. 7, (tie) Stephen Newren, Cottonwood; Greg Buckway, West Jordan, 76. 9, (tie) Tyler Hamilton, Crem: Justin Copier, Skyline: Grier Hattield, West Jordan, 77. 12. (tie) Brett Anderson, Brighton; Nate Herr, Davis; Barry Schenk, Northridge; Brian Borget, Timpanogos; C.J. Haws, Viewmont, 78.



Soccer - Boys 3A

3A Boys State Soccer Tournament 2000 Home sites & Juan Diego Catholic High School





Soccer - Boys 4A

4A Boys State Soccer Tournament 2000

Home Sites & Juan Diego High School Friday **MAY 12** May 12, 16, 18, 19 Home Schools Tuesday **MAY 16** Home Schools Thursday SKYVIEW **MAY 18** Region 4 #1' SKYVIEW* 4:00 pm Juan Diego HS WX OR HIGHLAND 5-1 Region 5 #5 Friday Olympus 4:00 pm **MAY 19** PL. GROVE Juan Diego HS Aim To Be Region 6 #3* **OLYMPUS** 4:00 pm **DRUG FREE** Region 5 #3 Olympus 4:15 pm 2-0 \mathbf{BE} **LONE PEAK** SPÖRT Region 6 #2* MTN. CREST 4:00 pm 2-1 (SO) MTN. CREST Region 4 #5 Murray 4:00 pm MURRAY Region 5 #2* **MURRAY*** Bountiful 4:00 pm 3-1 3-1 1st Place Region 4 #4 5:00 pm * indicates home team Olympus 2nd Place **PROVO** PROVO* 4:00 pm 2-0 Region 4 #6 Provo 4:00 pm 1-0 LOGAN 4:00 pm EAST 2-0 Region 5 #4 Bountiful 6:00 pm 3-1 Region 4 #2* 4:00 pm BONNEVILLE TIMPVIEW 4-3 Region 6 #4 Bountiful 4:00 pm *Home team: For Quarterfinal play the highest **BOUNTIFUL** seeded team as bracketed will be the home **BOUNTIFUL*** 4:00 pm team. In the event of teams having the same **SPANISH FORK** seed, a coin flip will determine the home team. Region 6 #5 s bank **SPALDING**



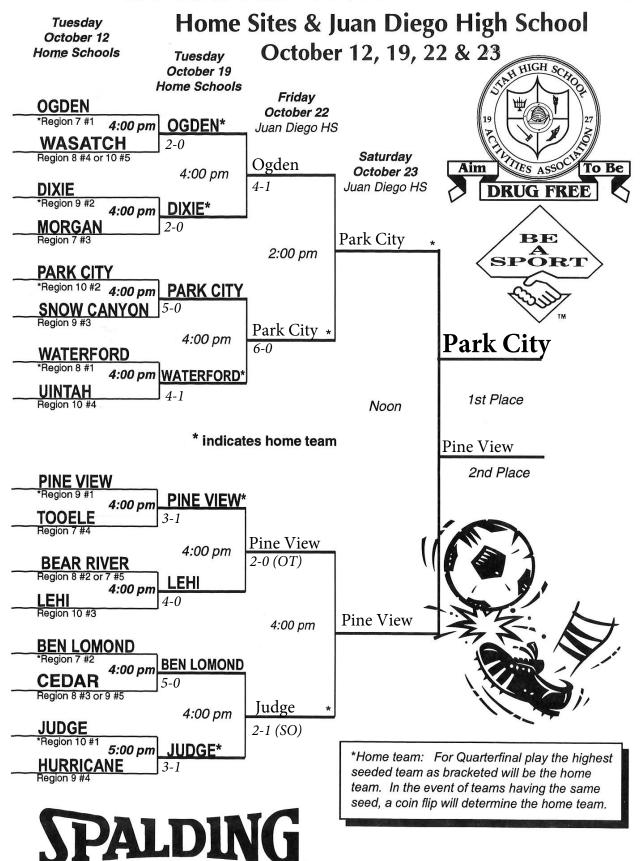
Soccer - Boys 5A

5A Boys State Soccer Tournament 2000 Home Sites & Woods Cross High School Thursday **MAY 11** May 11, 16, 18, 19 Home Schools Tuesday **MAY 16** Home Schools **DAVIS** Thursday **MAY 18** Region 1 #1* **DAVIS*** 4:00 pm Woods Cross HS WEST JORDAN 4-0 Region 2 #6 Friday Davis 4:00 pm **MAY 19** HILLCREST Woods Cross HS TIES ASSO Region 3 #3* 4:00 pm Aim To Be HILLCREST DRUG FREE TAYLORSVILLE 2-0 Region 2 #3 Alta 3:30 pm 1-0 \mathbf{BE} **ALTA** Region 3 #2* 4:00 pm SPORT **ALTA*** 4-0 Region 1 #5 Alta 4:00 pm **BINGHAM** Region 2 #2* 4:00 pm Brighton **NORTHRIDGE** NORTHRIDGE 3-0 2-0 1st Place Region 1 #4 4:00 pm * indicates home team Alta 2nd Place **BRIGHTON BRIGHTON*** 4:00 pm COPPER HILLS Region 2 #5 Brighton 4:00 pm **VIEWMONT VIEWMONT** 4:00 pm GRANGER Region 2 #4 **Brighton** 5:15 pm LAYTON **LAYTON** 4:00 pm **JORDAN** 2-0 Hunter 4:00 pm *Home team: For Quarter and play the highest HUNTER seeded team as bracketed will be the home Region 2 #1 **HUNTER*** 4:00 pm TIMPANOGOS team. In the event of teams having the same seed, a coin flip will determine the home team. Region 3 #5 us bank. **SPALDING**



Soccer - Girls 3A

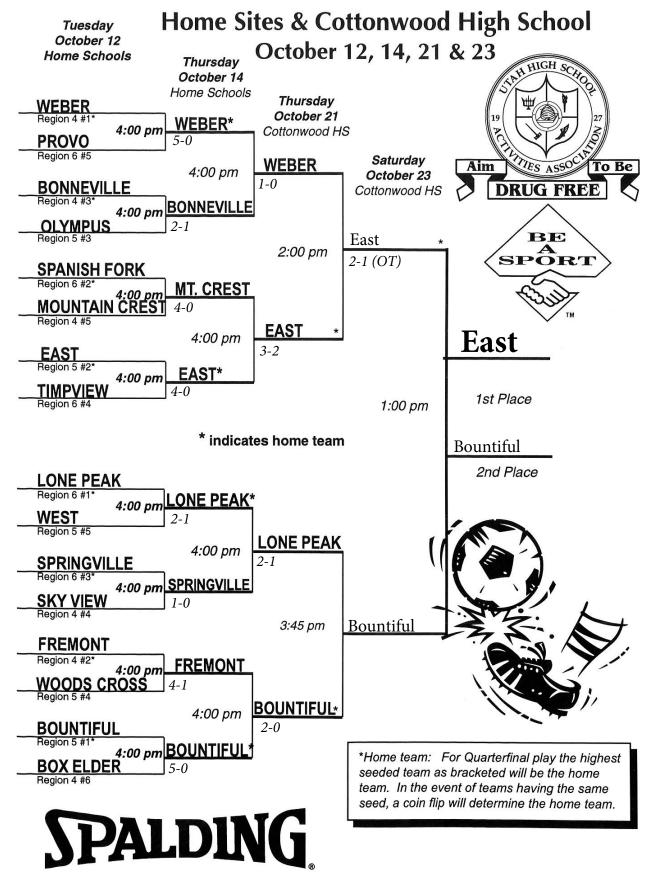
3A Girls State Soccer Tournament 1999





Soccer - Girls 4A

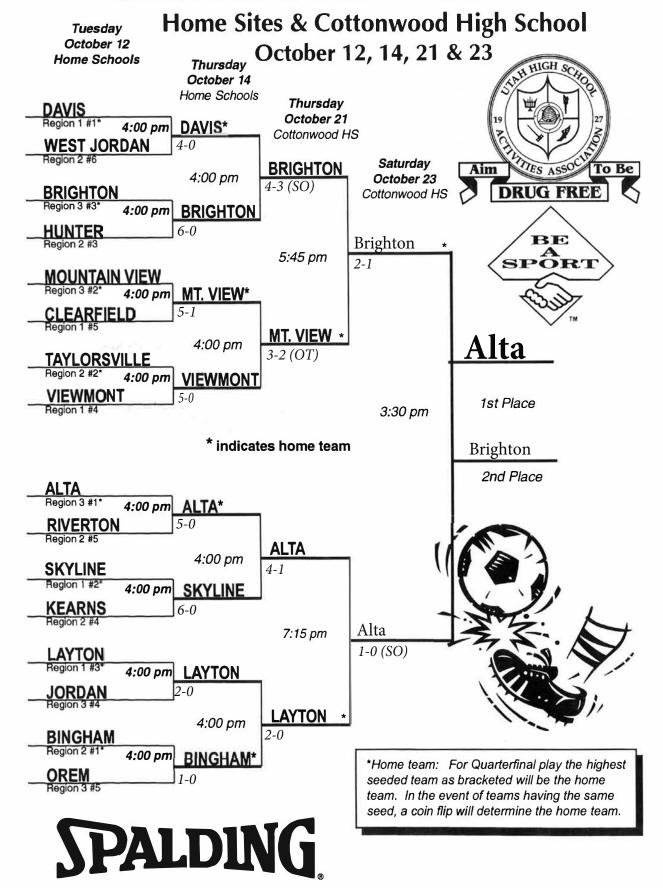
4A Girls State Soccer Tournament 1999





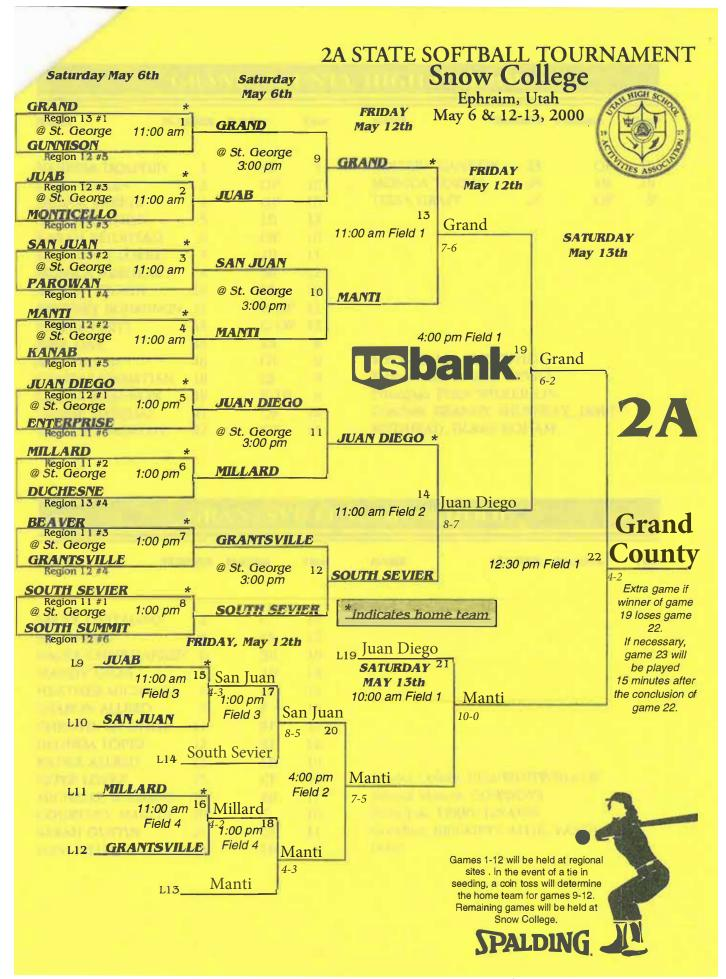
Soccer - Girls 5A

5A Girls State Soccer Tournament 1999

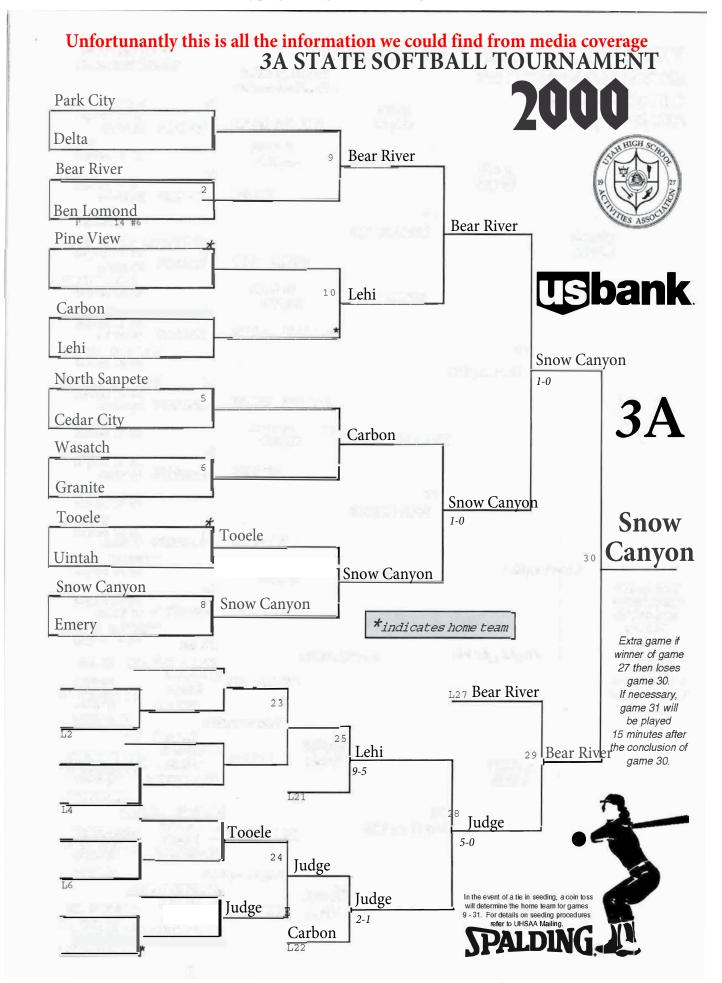




Softball - 2A




Softball - 3A



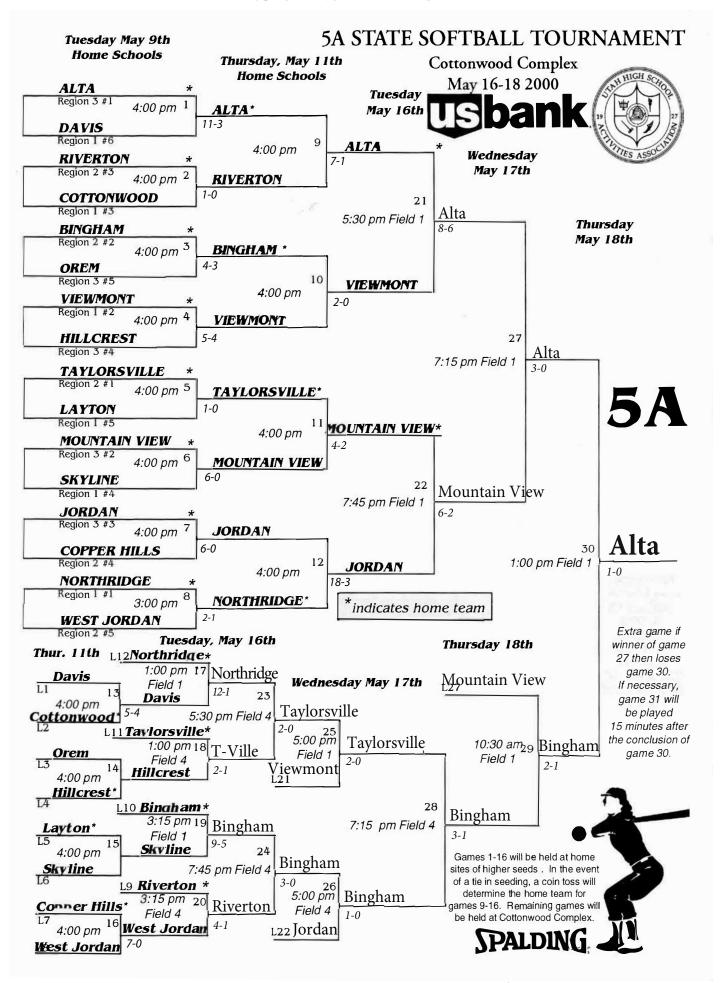


Softball - 4A





Softball - 5A



Diving

2000 Diving State Competition Results

5A, 4A, 3A SCHOOLS COMBINED RESULTS: Park City High School, February 5

Boy's Team	Score	Individual Results
Brighton	32	1. Sterling Richards, 457.89 Woods Cross
Sky View	21	2. P J NeffOlympi
Woods Cross	20	3. Ian Watkins Brighto
Highland	14	4. Kit Bate Brighto
		5. Austin HillsWasatc
		6. Paul Bartlome

Girl's Team	Score	Individual Results
Tooele	31	1. Tessa Dahl, 394.02 Park City
Park City	20	2. Bobbi JamesOlympus
Olympus	20	3. Jen Dalton Tooele
Carbon	20	4. Leslie Smith Tooele
		5. Kimberly Snook
		6. Rhonda Stratton

2000 Boys' Swimming State Competition Results

5A SCHOOLS: Brigham Young University, February 18-19

Team Score	
Taylorsville	
Skyline	
Brighton	50 Yard Freestyle
Hunter	1. John Bekker, 21.32 Skyline
Kearns	2. Nick Nielsen Taylorsville
Cottonwood	3. Jared Huff
Layton	4. Jay McMillan Taylorsville
Mountain View 88	5. David Monsen Skyline
Bingham	6. Justin Rigdon Hunter
Alta	o. Justin Rigdon Trunter
Orem	100 Yard Butterfly
Viewmont57	1. Eric Jacobs, 52.89 Taylorsville
Hillcrest	2. Jared Huff
Copper Hills	3. Josh SkowCottonwood
Jordan 22	
Riverton21	4. Clint Stevenson
West Jordan20	5. Trevor McEntire Taylorsville
Northridge7	6. Craig Brinck Bingham
200 Yard Medley Relay	100 Yard Freestyle
1. 1:39.08Taylors	
2. Brig	
3Sky	
4. Cottonw	
5 Hu	
6. La	ton 6. John Schaalje Mountain View
200 Yard Freestyle	500 Yard Freestyle
1. Steven Muir, 1:46.51	
2. John Schaalje Mountain \	
3. Clint Stevenson	
4. Ozzie Gardner Ke	
5. Eric Jacobs Taylors	
6. Josh Skow	
200 Yard Individual Medley	200 Yard Freestyle Relay
1. Jason Whitehead, 1:57.19 Taylors	
2. Trent Shino Brig	
3. Zachary WilsonSky	
4. Jon Barney Ke	
5. Andrew Cole Brig	
6. Danny WoodTaylors	

100 Yard Backstroke	400 Yard Freestyle Relay
1. Andrew Cole, 53.08 Brighton	1. 3:13.91 Taylorsville
2. David Johnson Skyline	2 Skyline
3. Nick NielsenTaylorsville	3 Hunter
4. Derek Parker Taylorsville	4 Kearns
5. Tony Huff	5 Brighton
	6 Alta
6. Andy Thomas Skyline	
100 Yard Breaststroke	
1. Trent Shino, 1:00.63 Brighton	
2. Zachary Wilson Skyline	
3. Jeff ClarkCottonwood	
4. Dan Mann Brighton	
5. Jonathan Florence Taylorsville	
6. Tim Schmidt Skyline	
4A SCHOOLS: Brigham Young University, February 11-12	
	200 Yard Individual Medley
TeamScore	1. Spencer Erickson, 1:58.69 Mountain Crest
Cyprus 314.50	2. Jaren Hayes
Murray 298	3. Cody ClementSky View
Sky View210	4. David Fowler
Mountain Crest 180.50	
Logan 164	5. Ryon Okelberry Cyprus
Springville 153	6. Ken ClarkSpringville
Lone Peak140	50 Yard Freestyle
East	1. Mike Thompson, 21.37East
West	Colt FotheringhamLone Peak
Highland112	
Fremont	3. Joe ChungSky View
	4. Neil Scott
Spanish Fork	5. Nick Augustus Springville
Timpview 60	6. Matt DespainMurray
Weber	100 Yard Butterfly
Box Elder 35	
Woods Cross 22	1. Joe Chung, 53.49Sky View
Provo11	2. Jaren Hayes
American Fork9	3. John ScottMurray
Olympus6	4. Chris Eccles Logan
Bonneville2	5. Spencer FerreroMurray
	6. Jeff Nance Spanish Fork
200 Yard Medley Relay	100 1/ 15 / 1
1. 1:43.17Cyprus	100 Yard Freestyle
2 Sky View	1. Tanner Folster, 47.94Springville
3 Logan	2. Spencer Erickson Mountain Crest
4Murray	3. Tyler Panos West
5 West	4. Tyson Schmitt
6. Springville	5. Colt FotheringhamLone Peak
	6. Kyle Olsen Cyprus
200 Yard Freestyle	500 W 1 D
1. Jonathan Kane, 1:45.27 Logan	500 Yard Freestyle
2. Tanner Folster Springville	1. Christian Armstrong, 4:51.62 Timpview
3. Tyson SchmittMurray	2. Jonathan Kane Logan
4. Kyle OlsenCyprus	3. Ryon Okelberry Cyprus
5. Tucker Morgan Highland	4. David FowlerMurray
6. Danny Bradley Cyprus	5. Ken ClarkSpringville
	6. Tucker MorganHighland




200 Yard Freestyle Relay	100 Yard Breaststroke
1. 1:30.25Murray	1. Christian Armstrong, 1:01.03 Timpview
2Cyprus	2. Jordan TerryMurray
3Mountain Crest	3. Shad Bracken Cyprus
4Springville	4. Seth Jenks Mountain Crest
5. Lone Peak	5. Jason Clyde Spanish Fork
6Sky View	6. Chad HagmanMountain Crest
o	6. Bryan NicholesCyprus
100 Yard Backstroke	o. Dijun Menotes
1. Mike Thompson, 50.29East	400 Yard Freestyle Relay
2. Tyler Panos West	1. 3:18.16
3. Jeff Baker Lone Peak	2. Murray
4 Cody Clement Sky View	3. Logan
5. Rick CoxMurray	4
6. Chris Eccles Logan	5. Lone Peak
	6. West
	U West
3A SCHOOLS: Brigham Young University, February 11-12 Team	
Dixie303	
Cedar City256	
Lehi194	
Judge Memorial185	
Canyon View159	
Tooele159	200 Yard Individual Medley
Park City150.50	1. Keric Allen, 1:58.36
Bear River145	2. Jonathan Field Bear River
Snow Canyon 135	3. Mike Vande Sluis
Granite88	4. Brady Peterson Lehi
Wasatch81	5. Ty Jensen Uintah
Richfield69	6. Dustin Fuhriman Bear River
Uintah66	
Delta60	50 Yard Freestyle
Waterford40	1. Taison Allen, 21.90 Dixie
Carbon24	2. Michael Molyneux Cedar City
Ogden20	3. Cam Holbrook Lehi
South Summit17	4. Brian GoldhardtGranite
Pine View11.50	5. Matt Christensen Canyon View
North Summit3	6. Dan Pittman Delta
	O. Dan't Runan Dena
200 Yard Medley Relay	100 Yard Butterfly
1. 1:43.30 Lehi	1. Keric Allen. 52.68
2. Canyon View	2. Jonathan Field
3Dixie	3. Jake Bundy
4. Cedar City	4. Sean Berry Cedar City
5. Judge Memorial	5. Travis Kenworthy Dixie
6. Snow Canyon	6. Nathan Howell
	o. Pathan Howen auminian Canyon view
200 Yard Freestyle	100 Yard Freestyle
1. Robby Young, 1:47.86 Waterford	1. Taison Allen, 49.26
2. Rex Frisbey Snow Canyon	2. Michael Molyneux
3. Colin Bonacki Park City	3. David Fellingham Lehi
4. B.J. Hadzik	4. Cam Holbrook Lehi
5. Ian Howells	5. Brian Goldhardt
6. Aaron Dahlin	
o. Aaron Dannii Canyon view	6. Billy Hicken Wasatch



500 Y	ard Freestyle
1.	Robby Young, 4:54.84 Waterford
2.	B.J. Hadzik Tooele
3.	Colin Bonacki Park City
4.	Ian Howells Cedar City
5.	Sean FernleyDixie
6.	George Coburn Park City
200 Y	ard Freestyle Relay
1.	1:30.01 Dixie
2.	Cedar City
3.	Judge Memorial
4.	Granite
5.	Bear River
6.	Park City
100 Y	ard Backstroke
1.	Mike Vande Sluis, 55.16 Richfield
2.	Fex Frisbey Snow Canyon
3.	Dustin Fuhriman Bear River
4.	Dean Heyborne Canyon View
5.	Shawn Coston Cedar City
6.	Matt Rothfels Judge Memorial

100 Y	ard Breaststroke
1.	Jake Bundy, 1:00.85 Dixie
2.	Ty JensenUintah
3.	Brady Peterson Lehi
4.	Nathan Howell Canyon View
5.	Gary Scholes Cedar City
6.	David Roberts Tooele
400 Y	ard Freestyle Relay
1.	3:17.24 Dixie
2.	Cedar City
3.	Lehi
4.	Snow Canyon
5.	Judge Memorial
6.	Bear River



2000 Girls' Swimming State Competition Results

SCHOOLS: Brigham Young University, February 18-	19
Team Score	
Brighton 511	1. Melissa Jolley, 2:15.48 Hunte
Hunter	
Skyline 208	2. Amber SquireAlt
Kearns 171	3. Megan Rohner Riverton
Mountain View 159	4. Rachael Larsen Brighton
Bingham 125.50	5. Rachelle Koenen Mountain Viev
Layton 116	6. Bryn EvansBrighton
Cottonwood112	50 Yard Freestyle
Alta 110	Cari Kristensen, 25.64 Kearn
Orem 105	2. Lori FowlerAlt
West Jordan 79	3. Erin O'Connor Brighto
Riverton 72.50	
Taylorsville 64	4. Elizabeth Duffin
Northridge 31	5. Jessica Sharp Hunte
Hillcrest 24	6. Andrea Payne West Jorda
Copper Hills 8	4701 T. 3 T. 33 M
Jordan 6	100 Yard Butterfly
Clearfield 4	 Rachael Larsen, 1:01.83 Brighton
Granger 2	2. Melissa Jolley Hunte
	3. Jessica Goldthorpe Brighton
200 Yard Medley Relay	4. Jessica Sharp Hunte
1. 1:54.63 Brighton	Tiffany Pannier Brighton
2Hunter	6. Allison HalesLayto
3Skyline	
4 Bingham	100 Yard Freestyle
5Layton	 Norda Gardner, 56.05 Kearn
6 Cottonwood	2. Elizabeth Duffin Brighto
	3. Brooke Chamberlain Brighto
200 Yard Freestyle	4. Andrea Payne West Jorda
1. Taylor Felton,1:55.87 Skyline	5. Amy RigdonHunte
Dallas Bennett Taylorsville	6. Lori Fowler Alt
Kiersten Braithwaite Brighton	V. 2001 F VI 101
Kristina Davis Brighton	500 Yard Freestyle
and the second of the second o	1. Taylor Felton, 5:12.42 Skylin
5 Aliria Munoz Skyline 6 Maghan Floisch Brighton	Dallas Bennett Taylorsvill
6. Meghan Fleisch Brighton	The same and the s
200 Yard Individual Medley	Kiersten Braithwaite Brighto Alinia Munoz
v	4. Aliria Munoz Skylin
	5. Meghan Fleisch
	6. Kristina Davis Brightor

~ · · ·	9
200 Yard Freestyle Relay	100 % 1 D
1. 1:43.75Brighton	100 Yard Breaststroke
2. Hunter	1. Bryn Evans, 1:09.16 Brighton
3Kearns	2. Cari Kristensen Kearns
4Layton	3. Yvonne NordbergLayton
5Orem	4. Moya Garske Skyline
6Mountain View	5. Angie Campbell Bingham
	5. Janae Rohner Riverton
100 Yard Backstroke	
1. Erin O'Connor, 1:00.95 Brighton	400 Yard Freestyle Relay
2. Amber Squire Alta	1. 3:46.17 Brighton
3. Stephanie Plummer Brighton	2 Mountain View
4. Jannalyn Thierbach Brighton	3Skyline
5. Rachelle Koenen Mountain View	4 Hunter
6. Rachel RuddCottonwood	5Kearns
	6 Cottonwood
4A SCHOOLS: Brigham Young University, February 11	-12
Team Score	200 Yard Individual Medley
Murray 249.50	1. Brittany Davis, 2:13.14 Cyprus
Cyprus243	2. Kelli PrattMurray
Timpview223	3. Sierra SkabelundSpringville
Lone Peak	4. Nikki Bates Logan
Highland 143	5. Jayci Mitchell Box Elder
Logan 142.50	6. Natalie Corry Lone Peak
East	o. Ivatane Corry Lone reak
Mountain Crest	50 Yard Freestyle
Springville 129	1. Nikki Tadlock, 24.46 Sky View
Sky View 129	2. Rebecca Johnson Timpview
Box Elder111	3. Lethe Lee Timpview
Olympus	4. Emily Hausman Cyprus
Pleasant Grove	5. Kendall Smith American Fork
Weber55	6. Allison HowardLone Peak
Spanish Fork	o. runson floward
American Fork 33	100 Yard Butterfly
West 32	1. Sarah Bugden, 57.86 East
	2. Brittany DavisCyprus
Woods Cross	3. Nikki Bates Logan
Fremont8	4. Allison HowardLone Peak
Roy4	5. Catie Hinckley Highland
	6. Kathryn SporMurray
200 Vand Madley Paley	
200 Yard Medley Relay 1. 1:57.42Murray	100 Yard Freestyle
*	1. Sarah Bugden, 52.32East
2Sky View	2. Rebecca Johnson Timpview
3Lone Peak	3. Kendall Smtih American Fork
4	4. Emily Hausman
5Mountain Crest	5. Tammy Ho Olympus
6Cyprus	6. Carol CallSpringville
200 Yard Freestyle	500 Yard Freestyle
1. Analyn Skabelund, 1:57.03 Timpview	1. Analyn Skabelund, 5:24.09 Timpview
2. Amy McClellan Cyprus	2. Sierra Skabelund
3. Renee Houschouer Springville	3. Jayci Mitchell Box Elder
4. Tammy HoOlympus	4. Andi Newman
5. Annette Johnson Pleasant Grove	5. Courtney Bardsley Spanish Fork
6. Wendy NeibaurCyprus	6. Amber Mazeika Lone Peak
C. Helidy HelodulCyptus	o. Amioei wazeikaLone Peak



200 Freestyle Relay 1. 1:42.67	100 Yard Breaststroke 1. Nikki Tadlock, 1:07.22 Sky View 2. Amber Hunsaker Pleasant Grove 3. Melissa Kemp Timpview 4. Natalie Corry Murray 5. Cortney Harman Murray 6. Melissa Lowther East 400 Yard Freestyle Relay 1. 3:43.61 Cyprus 2 Timpview 3 Logan 4 Highland 5 Mountain Crest
A CONTRACTOR OF THE CONTRACTOR	
Team Score Cedar City	
Tooele269	
South Summit	
Bear River	
Pine View	200 Yard Individual Medley
Judge Memorial123	1. Sarah Goldberg, 2:16.09. Rowland Hall
Rowland Hall120	2. Jennifer Rockwell Tooele
Dixie116	3. Jackie Ellis Park City
Snow Canyon101	4. Chelsea Porter Cedar City
Ogden 84	5. Rebecca Lambert South Summit
Canyon View71	6. Lyndy Bundy Pine View
Lehi	
Delta	50 Yard Freestyle
Uintah	1. Jamie Lambert, 25.14 South Summit
Waterford	2. Juliette Johnson Cedar City
Wasatch	3. Tiffany Fry Pine View
Juan Diego Catholic	4. Krista Hansen Dixie
Carbon	5. April Copeland Bear River
Ben Lomond5	6. Robyn Ence Snow Canyon
North Summit1	
200 Yard Medley Relay	100 Yard Butterfly
1. 1:54.10	1. Jennifer Rockwell, 1:00.16 Tooele
2. Tooele	2. Necia Biederman Cedar City
3. Park City	3. Jackie EllisPark City
4. South Summit	4. Rebecca Lambert South Summit
5. Bear River	5. Erica Trauba Rowland Hall
6Rowland Hall	6. Dana Rice Cedar City
	100 1/ 17
200 Yard Freestyle	100 Yard Freestyle
1. Nicole Huffman, 2:00.78 Toocle	1. Nicole Huffman, 55.39 Tooele
2. Necia Biederman Cedar City	2. Denise Fuhriman Bear River
2. Denise Fuhriman Bear River	3. Juliette Johnson Cedar City
4. Erin EkstromOgden	4. Tiffany Fry Pine View
5. Melina FroelichPark City	5. Krista Hansen Dixie
6. Holly Butler South Summit	6. Jenny Meakins Park City



500	Yard Freestyle	
1.	Sarah Goldberg, 5:30.2	0. Rowland Hall
2.	Melina Froelich	Park City
3.	Erin Ekstrom	Ogden
4.	Christy Culhane	Snow Canyon
5.	Katie Odell	Park City
6.	Jamie Shoemaker	Waterford
200	Freestyle Relay	
	Freestyle Relay	Tooele
1.	1:44.36	
	1:44.36	Cedar City
1.	1:44.36	Cedar City
1. 2.	1:44.36	Cedar City Bear River
1. 2. 3.	1:44.36	Cedar City Bear River Pine View

100 Yard Backstroke	
1. April Copeland, 1:03.90 Bear Riv	ver
2. Robyn Ence Snow Cany	
3. Chelsea Porter Cedar C	
4. Lacey Maggio Cedar C	
5. Rachel SmithToo	•
6. Hillary Weaver Cec	
100 Yard Breaststroke	
1. Jamie Lambert, 1:08.29 . South Sumr	nit
2. Jenny MeakinsPark C	ity
3. Ursula Hummel Park C	ity
4. Lyndy Bundy Pine Vi	-
5. Christy Schori Park C	
6. Dana Rice Cedar C	•
400 Yard Freestyle Relay	
1. 3:48.43 Cedar C	ity
2 South Sumr	nit
3 Park C	
4Too	-
5 Pine Vi	
6Judge Memor	

Tennis - Boys

2000 Boys' Tennis State Tournament Results



5A SCHOOLS: Liberty I	Park, May 5, 6
	Score
Skyline	30
Brighton	13
Orem	10
Mountain View.	6
Viewmont	6
Alta	5
Cottonwood	5
Jordan	4

No. 1 Singles
1. Cameron Greenwood Skyline
2. Ryan Scott Brighton
No. 2 Singles
1. Aaron Fuhriman Skyline
2. Mitch Easton Brighton
No. 3 Singles
1. Nick KaloudisSkyline
2. Jason Samuelian Orem
No. 1 Doubles
1. C. Snow/C. Veasy Skyline
2. B. Carlson/D. Larson Mtn. View
No. 2 Doubles
1. C. Karrasch/C. Holman Skyline
2. S. Arntz/M. Jenson Viewmont

4A SCH	OOLS: Liberty Park, May 12,	13
	Team S	cor
	Timpview	23
	West	10
	Bountiful	13
	East	!
	Spanish Fork	****
	Highland	
	Pleasant Grove	4
	Woods Cross	
	Logan	
	Bonneville	****
	Fremont	****
	Murray	
	Mountain Crest	
	Olympus	1112
	Sky View	
	Weber	

No. 1 Singles
1. Michael SperryTimpview
2. Sky Jensen West
No. 2 Singles
1. Emilio KirbyTimpview
2. Justin Johnson Spanish Fork
No. 3 Singles
1. Hiro Tagai Timpview
2. Wil TalivakolaWest
No. 1 Doubles
1. K. Chaichana/M. Schwartz West
2. J. Gardner/M. Anderson East
No. 2 Doubles
1. Q. Allred/M. Nestman Bountiful
2. Z. Hall/C. Schmutz Timpview

3A SCHOOLS: *BYU, May* 12, 13

Team	Score
Park City	24
Ogden	12
Snow Canyon	11
Dixie	9
Judge Memorial	8
Pinc View	6
Lehi	3
North Sanpete	3
Ben Lomond	2
Canyon View	2
Delt a	2
Uintah	2
Bear River	1

No. 1 Singles
1. Beck Roghaar Ogden
2. Philip Ivanov Park City
No. 2 Singles
1. Ty Glauser Park City
2. Matt Rothfels Judge Memorial
No. 3 Singles
1. Trevor Thompson
2. Jonathan Alcaraz Ogden
No. 1 Doubles
1. J. Smith/S. Mastain Park City
2. T. North/J. Berger Snow Canyon
No. 2 Doubles
1. G. Lin/B. Beckstrom Snow Cyn.
2. J. Holz/R. Lakey Pine View

Tennis - Boys

Team	Score	No. 2 Singles
Grantsville	19	1. Bridger Paulich Grantsville
Rowland Hall		2. Taavo Roos
Waterford		No. 3 Singles 1. Adam Reeder
Manti	3	Andy SparrowRowland Hall
Gunnison Valley	1	No. 1 Doubles
Wasatch Academy	I	1. J. Brown/J. Frampton Grantsville
		2. B. Peterson/W. Wade Waterford
No. 1 Singles		No. 2 Doubles
	Grantsville	 L. Larsen/K. Fetter Rowland Hall
	Rowland Hall	2. T. Ward/T. Parkinson Grantsville

Tennis - Girls

1999 Girls' Tennis State Tournament Results



100LS: Liberty Park, October 1	4-1	(
	ore	
Brighton	26)
Skyline	13	,
Hillcrest		
Mountain View	10)
Cottonwood	6)
Timpanogos	6)
Alta		
Davis	4	
Hunter	3	
Orem	3	
Viewmont		
Bingham	2	

No. 1 Singles
1. Cassie Kasteler Cottonwood
Janessa Jackon Skyline
No. 2 Singles
1. Hillary Doyle Brighton
2. Franceline VanDeGeer. Timpanogos
No. 3 Singles
1. Andrea Hansen Skyline
2. Laura MacCallum Mountain View
No. 1 Doubles
1. K. Jenson/C. Anderson Brighton
2. B. Tressler/L. Shumway Mt. View
No. 2 Doubles
1. T. Campos/A. Snow Brighton
2 A Anderson/A Sundin Skyling

4A SCHOOLS: Liberty Park, Oc	ctober 14-16
Team	Score
Highland	18
East	
Timpview	12
Pleasant Grove	
Box Elder	6
Logan	
Weber	
Bountiful	
Mountain Crest	
Bonneville	
Sky View	
Fremont	
Lone Peak	
Payson	
Spanish Fork	

No. 1 Singles
1. Elyse Jensen Box Elder
2. Jocee Mason Bountiful
No. 2 Singles
1. Mindy Ko East
2. Michelle Cannon Highland
No. 3 Singles
1. Anne Bergstedt East
2. Courtney Cannon Highland
No. 1 Doubles
1. M. Chesnut/M. Nielson Pl. Grove
2. E. Ellison/N. Slagle Highland
No. 2 Doubles
1. J. Snyder/L. Livingston Highland
2. A. Morrison/N. Perry Timpview

3A SCHOOLS: BYU, October	1-2
Team	Score
Dixie	24
Ogden	20
Pine View	10
Judge Memorial	9
Park City	
North Sanpete	
Snow Canyon	
Lehi	
Morgan	1
Tooele	

No. 1 Singles
1. Lindsay Ferrell Pine View
2. Jessica Watts Dixie
No. 2 Singles
Katie Payne Dixie
2. Hayley Hawkins Ogden
No. 3 Singles
1. Ashley Campbell Ogden
2. Camille Burton Dixie
No. 1 Doubles
1. A. Harbertson/E. King Ogden
2. L. Brady/L. Archibald Dixie
No. 2 Doubles
1. R. Bywater/A. Archibald Dixie
2. J. Caillouet/J. Wilson Ogden

Tennis - Girls

1A-2A S	SCHOOLS: Liberty Park, (October 2
	Team	Score
	Grantsville	15
	Rowland Hall-St. Mark's	14
	Manti	9
	Waterford	9
	San Juan	1
	St. Joseph	1
	Wasatch Academy	

No. 1 Singles
1. Julie Frischknecht
2. Vanessa ClaytonRowland Hal
No. 2 Singles
1. Sarah Wade Waterford
2. Jenny Butler Grantsville
No. 3 Singles
1. Kathryn Hengesteed Rowland Hal
2. Reena Shah Waterford
No. 1 Doubles
1. J. Hales/M. Giles Grantsville
2. T. Eagar/A. Goldstein Rowland Hal
No. 2 Doubles
1. J. Baird/A. Butler Grantsville
2. B. Metcalf/N. Teske Rowland Hal

2000 Boys' Track State Meet Results

5A SCHOOLS: Brigham Young University, May 12-13.



Team	Score
Mountain View	136.50
West Jordan	83
Alta	82
Davis	
Taylorsville	50
Clearfield	
Northridge	39
Bingham	29
Skyline	26
Viewmont	23
Hillcrest	22.50
Copper Hills	15.50
Layton	15

Orem	
Brigh	ton 5
Hunte	r
Timp:	anogos 3
Jordan	1 2
1.	I Dash Tyler Crow 10.84 Clearfield Mike Mathis
	Jake Garlick West Jordan
4.	Ben Gardner Davis
5.	Jon Taylor West Jordan
6.	Ryan Osorio Orem

			_
200 M	Dash	400 N	leter Relay
	Jake Garlick 21.50 West Jordan	1.	Alta 42.72
	Tyler Crow Clearfield		Northridge
	Mike Mathis Northridge		West Jordan
4.	Jon Taylor West Jordan	4.	Skyline
5.	Nic Anderson Mountain View		Taylorsville
6.	Ryan Osorio Orem		Mountain View
0.	Tyun Osono Orem		
400 M	Dash	1600	Meter Relay
	Tyler Crow 47.01 Clearfield		West Jordan 3:21.21
	James WoodTaylorsville	2.	Viewmont
	Nic Bennion West Jordan	3.	Alta
	Warren Arevalo Bingham	4.	Taylorsville
	Ryan Osorio Orem		Mountain View
	Ryan Ellis Viewmont	6.	Bingham
800 M	Run	Medle	ey Relay
1.	Nic Bennion 1:54.83 West Jordan	1.	Mountain View 3:34.60
2.	James Wood Taylorsville	2.	Taylorsville
	Greg Carling Alta	3.	Bingham
	Brett Andrus Mountain View	4.	Copper Hills
5.	Andrew Bybee Mountain View	5.	Skyline
	Tyceson LowBingham	6.	Davis
1600 l	M Run	Javel	
1.	Dustin Bybee 4.16.97Mountain View		Dustin Cutrer 185'06.00 Alta
2.	Brett Andrus Mountain View		Karl Riding Mountain View
3.	Brock Call Mountian View		Brian Taylor Alta
4.	Shaun Vernon Skyline		Brad Mahoney Copper Hills
5.	Chandler Goodwin Mountain View		Andrew Wolfgramm West Jordan
6.	Andrew Bybee Mountain View	6.	Russell Armstrong Davis
		Cl 4	n ,
	M Run	Shot	
	Dustin Bybee 9:19.42Mountain View		Nic Arrenhius 59'10.00 Mtn. View
	Andrew Bybee Mountain View		Kerry Shepherd
3.	Chandler Goodwin Mountain View		Chad Olson Mountain View
4.	Shaun Vernon Skyline	4.	Estate to the section of the section
5.	Brett Andrus Mountain View	5.	Sand Control of the C
6.	Brock Call Mountain View	(h.	Devin Johnson Brighton
110 M	[Hurdles	Discu	S
	Jake Garlick 14.17 West Jordan		
2.	Ben Gardner	2.	
3.	Spencer Saluone Mountain View	3.	
4.	James Neslen Hillcrest	4.	Kerry Shepherd Davis
5.	Jack Roberts West Jordan	5.	
6.		6.	
().	Scott BellLayton	(7.	Transfer Mike Manager Transfer
300 M	I Hurdles	High	Jump
1.	Ben Gardner 37.21 Davis	1.	
2.	Jake Garlick West Jordan	2.	
3.	James Neslen	3.	D 1 D 1 111
4.	Ben Coombs	4.	D 1 (1 1 1 1 1 1 1 1 1 1 1 1 1 1 1 1 1 1
5.	Scott BellLayton	5.	Luke Eddy Clearfield
6.	Danny Flint Davis	6.	Taylor Harvey Davis
0.	241.	O.	- a, wi ria rej illinininininini Davis



Long Jump	Pole Vault
1. Jake Randall 23'00.25 Viewmont	1. Brian Taylor 15'00.00 Alta
2. Jared OcanaLayton	2. Casey Chow Alta
3. Chris DaviesHillcrest	3. Bryce Gardner Copper Hills
4. Toby Miller Alta	4. Ryan Lym Davis
5. Ryan FilipeTaylorsville	5. Jake Mabey Davis
6. Nate Russell Clearfield	6. Tristan Nichols
(). Nate Russell Clearneld	o. Tristan Menors Clearned
4A SCHOOLS: Brigham Young University May 12-13	}
Team Score	800 M Run
Provo	1. Brian Nelson 1:57.30 Am. Fork
Box Elder	2. Colby Frazier Spanish Fork
Roy 63.50	3. Joe Bendoski Provo
Murray 53.50	4. J.D. Casperson Fremont
Lone Peak51	5. Steve Cramer Lone Peak
Bountiful	6. Josh RohatinskyProvo
Bonneville	,
Mountain Crest	1600 M Run
Fremont	1. Seth Pilkington 4:17.57Roy
Spanish Fork	2. Josh Rohatinsky Provo
Logan	3. Joe Bendoski Provo
Springville 19	4. Colby Frazier Spanish Fork
American Fork	5. Mark Lott Fremont
Pleasant Grove 16	6. Tim Stringfellow Highland
Sky View 16	
Timpview 16	3200 M Run
Highland13	1. Seth Pilkington 9:11.78Roy
Olympus 12	2. Josh Rohatinsky Provo
Weber 11	3. Joe Bendoski Provo
Woods Cross 11	4. Colby Frazier Spanish Fork
East 8	5. Mark Lott Fremont
	6. Shawn Kelley Box Elder
100 M Dash	
1. Spencer Meier 10.93 Murray	110 M Hurdles
2. David Apple Lone Peak	1. Steve Hansen 15.01 Murray
3. Cammeron Hodson Box Elder	2. Josh Anderson Box Elder
4. Brad Taylor Pleasant Grove	3. Jason Cook Bountiful
5. Richard DavidsonRoy	4. Brad Jeppsen Box Elder
6. Brian DevriesRoy	5. Mike Leishman Box Elder
	6. Ricky Jones Mountain Crest
200 M Dash	
1. Spencer Meier 21.86 Murray	300 M Hurdles
2. David Apple Lone Peak	1. Jason Beckstrom 38.86 Provo
3. Rob Stark Bountiful	2. Steve Hansen Murray
4. Cammeron Hodson Box Elder	3. Ben Millar Provo
5. Richard DavidsonRoy	4. Jason Cook Bountiful
6. Henry Akalaonu Mountain Crest	5. Brad Jeppsen Box Elder
	6. Ricky Jones Mountain Crest
400 M Dash	400.24
1. Brad Taylor 48.85 Pleasant Grove	400 Meter Relay
2. Nate BillsProvo	1. Roy
3. Rob Stark Bountiful	2. Mountain Crest
4. Cammeron Hodson Box Elder	3. Box Elder
5. Henry Akalaonu Mountain Crest	4. Bonneville
6. Josh Anderson Box Elder	5. Olympus
	6. Logan



1600 Motor Polov	Discus
1. Box Elder 3:22.30	1. Misi Tupe 161'06.00 Bonneville
2. Mountain Crest	2. Brian LindquistBonneville
3. Lone Peak	3. Chris Sonognini Fremont
4. Sky View	4. Erick Hennessy
5. Roy	5. Daniel Wing Spanish Fork
6. Spanish Fork	6. Ehin Wilkes East
Medley Relay	High Jump
1. Highland 3:36.76	1. Rich Larsen 6'11.00 Lone Peak
2. Logan	2. Nate Lever Murray
3. Weber	3. Joe Larsen Lone Peak
4. American Fork	4. Colby Fuller Weber
5. Mountain Crest	5. Ben Millar Provo
5. Roy	6. Nick AugustusSpringville
*	
Javelin B. L. 19200 00 B. Fill	Long Jump
1. Tyson Rigby 182'00.00 Box Elder	1. Ben Finley 21'01.00 Springville
2. Judd Gines Box Elder	2. Jason Cook Bountiful
3. Bryant AtkinsonTimpview	3. Skyler KelleyRoy
4. Matt Steenblik Bountiful	4. Joe Larsen Lone Peak
5. Wes Allen Sky View	5. Chris Sonognini Fremont
6. Chris Goebel Murray	6. Nate Lever Murray
Shot Put	Pole Vault
1. Misi Tupe 52'00.50 Bonneville	1. Ian Jenkins 13'00.00 Logan
2. Jason McNeal Woods Cross	2. Nick CottleOlympus
3. Chris Sonognini Fremont	3. Brad Ellertson Timpview
4. Spencer Oman	4. Tom Jorgensen Sky View
5. Erick HennessyRoy	5. Jason BallsLogan
6. Eric Eyre Box Elder	6. Bob Low Timpview
3A SCHOOLS: Brigham Young University, May 12	13
3A 3CHOOLS. Drightan Tolling Only Craft, May 12-	
Team Score	100 M Dash
Bear River 73	1. Brad Kinross 11.14 Canyon View
Delta	1. Austin Beardall Hurricane
Dixie 6()	3. Rory Johnson North Sanpete
Hurricane56	4. Joaquin Richards Ben Lomond
Judge Memorial 53	5. Randy Cuff Richfield
Canyon View41	6. Mark Noorlander North Sanpete
North Sanpete 34	
Morgan 32.50	200 M Dash
Pine View	1. Brad Kinross 22.28 Canyon View
Wasatch	2. Austin Beardall Hurricane
Ben Lomond	3. Joaquin Richards Ben Lomond
Park City 27	4. Rory Johnson North Sanpete
Ogden	5. Danny Filimoeatu Snow Canyon
Lehi	6. Mark Hunting Uintah
Richfield 20	
Cedar 18	400 M Run
Snow Canyon	1. Rory Johnson 49.15 North Sanpete
Tooele	2. Dustin Bowler Dixie
Emery County9	3. Brad Kinross Canyon View
Carbon 8	4. Todd Geddes Ogden
Uintah 8	5. Brad Osguthorpe Park City
0	6. Satoshi OhashiPine View



800 M 1. 2. 3. 4. 5. 6.	Mark Anderson 1:57.80 Morgan Jon Thiriot Dixie James Neeway Judge Memorial Steve Barnes Canyon View	Medle 1. 2. 3. 4. 5. 6.	Canyon View Tooele Pine View
1600	M Days	Lavali	:-
1000	M Run Tom Jensen 4:26.19 Bear River	Javel	
1.	Duncan Lindquist Judge Memorial	2.	Jim Palmer Bear River
3.		3.	
4.		4.	
5.		5.	
6.	Tony Jones	6.	Kurt Gasser Delta
3200	M Run	Shot	Put
	Duncan Lindquist 9:39.80 Judge	l.	
2.	Jess Baumgartner Cedar City	2.	
3.	Tony Jones Hurricane	3.	
4.	Topher Barnett Richfield	4.	
	Tom Jensen Bear River	5.	
6.	Dan Powers Wasatch	6.	Jaren Rowley Delta
110 N	1 Hurdles	Discu	S
1.].	Scott Fisher 158'07.00 Dixic
2.		2.	
3.		3.	
4.		4.	
5.	Brad Schultz Ben Lomond	5.	
6.	Clifton Palmer Bear River	6.	Zach Taylor Delta
300 N	1 Hurdles	High	Jump
1.	Derek Curtis 39.82 Delta	4.0	Clifton Palmer 6:05.00 Bear River
2.	Ryan ManningMorgan	2,	Taylor Correy Wasatch
3.	Austin Beardall Hurricane	3.	Jeff Palmer Bear River
4.	Nate Littlefield Cedar City	4.	Kyle Behling Emery
5.	Shane Few Delta	5.	Curtis JexLehi
6.	Brad Schultz Ben Lomond	5.	Robert Leishman Morgan
400 N	leter Relay	Long	Jump
1.		1.	
2.		2.	cade incommendation
3.		3.	
	Delta	4.	
	Ogden	5.	
6.	Dixie	6.	Kyle Behling Emery
1600	Meter Relay	Pole V	
1.	Dixie	1.	Sean Young 13'00.00Judge
2.	Morgan	2.	Bryce Russell North Sanpete
3.		2.	Jason Jones Park City
4.			Lance Hunter Tooele
5.		5.	Jake Wilberg Judge Memorial
6.	Delta	6.	Nate Bliss Delta



2A SCHOOLS: Brigham Young University May 12-13_

Team	Score	4 / 0 0 -	14.0
	111.30		M Run
	107.30		Kirk Grant 4:32.17 Duchesne
	69.50		Chad Bailey Millard
Gunnison Valle	y 67.50		Adam Brown North Summi
Juab	63.33		Courtney Moon Duchesne
Duchesne			Justin Bowles Gunnison Valley
San Juan		6.	Hyrum Anderton Beave
Kanab	30		
Enterprise	27		M Run
Parowan	24		Kirk Grant 9:53.98 Duchesne
North Sevier	22	2.	Chad Bailey Millard
Manti	20	3.	Trout Die
Grand County.		4.	Courtney MoonDuchesn
	12	5.	
South Summit.	10	6.	Cole Carling Millard
	4		
	2	110 M	1 Hurdles
		1.	Philip Tuttle 15.51 Millard
100 M Dash		1.	Tim Shurtliff Enterprise
	rward 11.32 Gunnison		R.J. Stansfield Duchesne
2. Jim Bar	nesKanab	4.	Devin Siddoway North Summi
	per North Summit		Mark Dalene Mant
	xon Millard		Mike Wood Jual
	avitt South Summit		
	mway San Juan	300 N	1 Hurdles
o. Tyc onc	iiiway Saii Juaii		Tim Shurtliff 40.26 Enterprise
200 M Dash		2.	Jered Tate San Juai
	per 22.59 North Summit	3.	
	nes Kanab	4.	
	xon Millard	5.	
	y Juab	6.	Josh Kjar North Sevie
	ristensen Gunnison	U.	JOSH Kjai North Sevic
	wnard North Summit	400 N	Aston Dolov
0. Jake Do	whald North Summit		Millard
400 M Run			Millard
	or 40.01 North Commit		Gunnison Valley
	per 49.91 North Summit	2.	
	wnard North Summit	4.	
	racken Enterprise	5.	
	afeltGrand County	6.	San Juan
	ck Monticello		
6. Matt Ho	lt Millard		Meter Relay
000 M D		1.	
800 M Run	2 00 25	2.	
	ant 2:00.35 Duchesne	3.	
	evens Parowan	4.	North Summit
	iley Millard	5.	San Juan
	sner South Summit	6.	North Sevier
	Anderton Beaver		
6. Charles	FrancisGrand County	Medle	ey Relay
			Millard
			Manti
			North Sevier
			Beaver
			Gunnison Valley
		J.	Callinoon railey



Javelin	High Jump
1. Trent Nielson 175'03.00 Juab	1. Clay Davis 6'02.00 Beave
2. Anthony White Beaver	2. Daniel GilbergKana
3. Adam MasonNorth Sevier	3. Jeff Parkinson Jua
4. Kyle Emmett Millard	4. Jared Harward Gunnison Valle
Cortney McQueen North Summit	5. Ryan Palmer San Jua
6. Greg Hammond Gunnison Valley	6. Philip Tuttle Milla
E. C. Control of the	Greg Hammond Gunnison Valle
Shot Put	6. Keith Harr Beav
 Kyle Jones 45'06.75 No. Summit 	
Bradee Beddoes Juab	Long Jump
Durk Knight San Juan	 Jared Harward 21'02.00 Gunnis
4. Sam Seymour Parowan	2. Scott Nixon Milla
Colt Hamilton North Summit	3. Daniel Gilberg Kan
6. Trent Nielson Juab	4. Clay Davis Beav
	5. Kyle Jones North Sumn
Discus	6. Philip Tuttle Milla
1. Kyle Jones 139'07.00 No. Summit	Dala Marile
2. Sam Seymour Parowan	Pole Vault
3. Trent Nielson	 Greg Hammond 12'06.00 Gunnis Cody Mortensen
Luke Tobey Beaver Robby Leavitt South Sevier	Cody Mortensen
6. Rulon Holcomb Parowan	4. Kolton Marshall Beav
G. Kukhi Hokomo inimini i wasani	 Cody Knudsen Gunnison Vall
	6. Craig Foster Beau
Team Score	200 M Dash
Panguitch 123	 Jaycen Walter 22.71 Panguite
Green River 103	2. Dusty Orton Panguite
Dugway 92	3. Nick Seegmiller Piu
St. Joseph 57	4. Brandon PeartRi
Escalante	5. Cody Jimenez Milfo
Milford 46	6. Andrew Alvarez St. Jose
Rich	400 M Run
Valley	Jaycen Walter 50.15 Panguit
Piute	Jordan Bayles Green Riv
East Carbon	3. Brandon PeartRi
Altament 8	4. Jacob Heaton Escalar
Wayne 6	5. Owen HoytVall
Salt Lake Lutheran	6. Nick Seegmiller Pic
Tintic	
Manila	800 M Run
Meridian 2	 Manuel Chavez 1:58.40 St. Jose
Whitehorse 1	2. Joseph Sorensen
9.20.9.2.20.0.3	
100 M Dash	Jacob Heaton Escalar John Corwine Dugw
1. Jaycen Walter 11.40 Panguitch	Jacob Heaton Escalar John Corwine Dugw Chris Rose Dugw
Jaycen Walter 11.40 Panguitch Nick Seegmiller Piute	Jacob Heaton Escalar John Corwine Dugw Chris Rose Dugw
Jaycen Walter 11.40 Panguitch Nick Seegmiller Piute Jordan Bayles Green River	Jacob Heaton Escalar John Corwine Dugw Chris Rose Dugw
Jaycen Walter 11.40 Panguitch Nick Seegmiller Piute	Jacob Heaton Escalar John Corwine Dugw Chris Rose Dugw



6. Trent Thompson Milford

	•
1600 M Run	Javelin
1. Manuel Chavez 4:31.49 St. Joseph	1. Jordan Bayles 180'02.00 Green River
2. John Corwine Dugway	2. Slade Bigelow Green River
3. Seth Steed Escalante	3. Acey Burningham Panguitch
4. Layne Erickson Dugway	4. Kedric Bayles Green River
5. Koda Livingston Milford	5. Robert Hanson East Carbon
6. Bracken Englestead Panguitch	6. Mickey Conder Tintic
3200 M Run	Shot Put
1. Manuel Chavez 10.02.49 St. Joseph	1. Todd Cole 49'09.00
2. Seth Steed Escalante	2. Slade Bigelow Green River
3. John Corwine Dugway	3. Sye Sweat Wendover
4. Layne Erickson Dugway	4. Kalen Parsons Green River
5. Koda Livingston Milford	5. Chad Grossman Wendover
6. Nick Mckay St. Joseph	
o. Iviek wiekay St. Joseph	6. Brian Johnson Green River
110 M Hurdles	Discus
1. Tyler Smith 15.26 Rich	1. Slade Bigelow 132'11.00 Green River
2. Nick Schofield Milford	2. Tony Kemp Dugway
3. Nick Seegmiller Piute	3. Kalen Parsons Green River
4. Dusty Orton Panguitch	4. Byron Howard Panguitch
5. Cory Rose Dugway	5. Brian Johnson Green River
6. Adam Howard Panguitch	6. Todd Cole Dugway
300 M Hurdles	High Jump
1. Dusty Orton 39.06 Panguitch	•
2. Nick Schofield	 Robbie Friendt 6'02.00 St. Joseph Tate Sorensen
3. Tyler SmithRich	
4. Jacob Heaton Escalante	3. Robert Hanson East Carbon
5. Adam Howard Panguitch	4. Luke Bateman
6. Bryce Kaighn Dugway	5. Mike Wheeler Escalante5. Jesse Allen Piute
400 M Delan	
400 M Relay	Long Jump
1. Valley 45.04	1. Jaycen Walter 20'06.75 Panguitch
2. Milford	2. Joe FailGreen River
3. Panguitch	3. Michael Johnson Green River
4. Salt Lake Lutheran	4. Devin Englestead Panguitch
5. Dugway	5. Robbie Friendt St. Joseph
6. Rich	6. Skyler Dalton Panguitch
1600 M Relay	Pole Vault
1. Valley 3:34.78	1. Bryce Kaighn 12'09.00 Dugway
2. Rich	2. Cassidy McCullough Panguitch
3. Escalante	3. Dallas Dalton Piute
4. Milford	4. David Tripp Wendover
5. Dugway	5. Troy Donahue
6. Panguitch	6. Mitchell Owens Panguitch
Medley Relay	
Medley Relay 1. Green River	
2. Wendover	
3. Escalante	
4. St. Joseph	
5. Valley	
6. Dugway	



2000 Girls' Track Results

5A SCHOOL: Brigham Young University, May 12-13



Team	Score
Mountain View	109.50
Kearns	81.50
Bingham	75
Alta	55
Layton	
Clearfield	
Viewmont	42
Davis	36
Copper Hills	28
Cottonwood	18
Hillcrest	16

Orem 1	
West Jordan 1	2
ordan1	(
Skyline 1	(
Hunter	
Granger	
Γimpanogos	
Taylorsville	
Riverton	2

100 M Dash	300 M Hurdles
1. Heather Houle 12.13 Mtn. View	 Angie Benson 44.33 Mtn. View
2. Krystle Smart Alta	2. Jennie Lifferth Viewmont
Kathleen HobbsCopper Hills	3. Emily Hillam Kearns
4. Tagan Taylor Clearfield	4. Shanna Wylie Bingham
5. Monica McCloud West Jordan	5. Becky NuddCopper Hills
	6. Amber Marsh Kcarns
6. Ruth WestoverHillcrest	O. Allioci Maisi
200 M Dash	400 Meter Relay
1. Krystle Smart 24.86 Alta	1. Alta 49.00
2. Kathleen HobbsCopper Hills	2. Mountain View
3. Ruth WestoverHillcrest	3. Orem
4. Amy Menlove Alta	4. Kearns
5. Monica McCloud West Jordan	5. Viewmont
6. Jennie Lifferth Viewmont	6. Taylorsville
	1000 M D
400 M Dash	1600 Meter Relay
 Lindsey Nieporte 57.46 Mtn. View 	1. Kearns 3:57.91
2. Nellie Hammons Layton	2. Alta
3. Julia Ostler Kearns	Mountain View
Amanda FeigtJordan	4. Davis
Rebecca Crosby Skyline	5. Viewmont
6. Chelsy Webb Davis	6. Jordan
800 M Run	Medley Relay
1. Julia Ostler 2:15.16 Kearns	1. Layton 4:09.63
	2. Kearns
2. Laura Zeigle Bingham	3. Skyline
3. Nellie Hammons Layton	4. Bingham
4. Natalie Quilter Kearns	ANY TOTAL AND TOTAL CONTRACTOR
5. April Frame Alta	5. Mountain View
6. Kathrine Anderson Davis	6. Viewmont
1600 M Run	Javelin
 Laura Zeigle 4:59.69 Bingham 	 Missy Wood 149'09.00 Copper Hills
2. Kristen Coombs Layton	2. Candice Workman Clearfield
3. Natalie Quilter Kearns	3. Heather Hummel Cottonwood
4. Jackie Zeigle Bingham	4. Noelle Pikus Mountain View
5. Caroline JolleyCottonwood	5. Julie Tucker Bingham
6. Kathrine Anderson Davis	6. Tiffany Poppe Viewmont
	Clark Dark
3200 M Run	Shot Put 1. Candice Workman 45'11.50Clearfield
1. Laura Zeigle 10:53.39 Bingham	
2. Jackie ZeigleBingham	2. Kelli Burton Davis
3. Caroline JolleyCottonwood	3. Rita Fuailemaa
4. Kristen Coombs Layton	4. Kalo Uasike Mountain View
5. Natalie Quilter Kearns	5. Lena Muti Hillcrest
6. Lisa Paxton Bingham	Megan Morten Mountain View
100 M Hurdles	Discus
1. Lindsey Steele 15.11 Mtn. View	 Candice Workman 147'06.00Clearfield
2. Shanna Wylie Bingham	2. Kelli Burton Davis
3. Jennie Lifferth Viewmont	3. Shara Parker Granger
4. Angie Benson Mountain View	4. Leslie Lines Mountain View
5. Emily Sayer West Jordan	5. Ashlee Keemer Clearfield
6. Amber Marsh Kearns	6. Noelle Pikus Mountain View
The American State (for Color State	A CONTRACTOR OF THE PROPERTY O



High Jump 1. Lindsey Steele 5'08.00 Mtn. View 2. Sandra Sorenson Layton 3. Jenny Harris Timpanogos 4. Roni Moore Kearns 4. Noelle Pikus Mountain View 6. Shelby Castleton Layton	Long Jump 1. Roni Moore 18'07.75
4A SCHOOLS: Brigham Young University, May 12- Team Score	800 M Run
Lone Peak91	1. Kassi Andersen 2:17.24Provo
Fremont	2. Elizabeth Vernon Lone Peak
Spanish Fork 61.50	3. Christi Howell Spanish Fork
Weber 58	4. Andrea Chugg Fremont
Mountain Crest	5. Jami Muna Bountiful
Bountiful43	6. Sarah Bugden East
Provo	o. Saran Buggon Zast
Box Elder31	1600 M Run
Bonneville	1. Kassi Andersen 5:06.34 Provo
East	Christi Howell Spanish Fork
Murray 20	3. Phebe Ko East
Sky View 20	4. Tara Dunn Spanish Fork
Woods Cross	5. Heidi Bouwhuis Fremont
Highland17	6. Sheena Curtis Mountain Crest
American Fork14	o. Sheelia Curtis Mountain Clest
Springville9	3200 M Run
Roy 8	
Payson 4	1. Phebe Ko 11:08.44 East
Pleasant Grove	2. Heidi Bouwhuis Fremont
Cyprus 2	3. Christi Howell Spanish Fork
West50	4. Sheena Curtis Mountain Crest
	5. Tara Dunn Spanish Fork
100 M Dash	6. Sharee Hatch Mountain Crest
1. Kim Vanbeekum 12.39Weber	
2. Colby FoxleyRoy	110 M Hurdles
3. Autumn Allen Lone Peak	1. Chelsey Jensen 15.39 Lone Peak
4. Stacy WilsonSpanish Fork	2. Jana McKinney Lone Peak
5. Cami Thurgood Lone Peak	3. Lauren Browning American Fork
6. Amy WeightFremont	4. Amanda Magalei Bountiful
	5. Rebecca Nielsen Box Elder
200 M Dash	6. Laura CannonSpringville
1. Kim Vanbeekum 25.61 Weber	
2. Katie Thatcher Mountain Crest	300 M Hurdles
3. Mary Bennion Highland	1. Katie Thatcher 44.10 Mtn. Crest
4. Stacy Wilson Spanish Fork	2. Ally Clegg Bountiful
4. Natalie Pugmire Bonneville	3. Laura CannonSpringville
6. Terrilyn HerrinProvo	4. Lauren Browning American Fork
	5. Paivi Hansen Spanish Fork
400 M Dash	6. Heidi Hinds Bonneville
1. Kassi Andersen 57.01 Provo	
2. Mary Bennion Highland	400 Meter Relay
3. Michelle Vanbeekum Bonneville	1. Lone Peak
4. Natalie PugmireBonneville	2. Weber
5. Stacy Wilson Spanish Fork	3. Bountiful
6. Anna Nelson Murray	4. Box Elder
o	5. Payson
	6. Murray

1600 Meter Relay	Discus
1. Mountain Crest 4:04.03	 Amanda Magalei 122'08.00 Bountiful
2. Bonneville	Amber DeVries Fremont
3. Fremont	3. Jen Eldredge Lone Peak
4. Bountiful	4. Theresa Barrera Sky View
5. Box Elder	5. Natalie Mason Box Elder
	6. Michelle Bowen Sky View
6. Murray	or interest 20 retrimental and 1 retri
Medley Polov	High Jump
Medley Relay 1. Provo4:10.71	Jana McKinney 5'06.00 Lone Peak
	2. Katie Harrop Weber
2. Lone Peak	3. Jayni Larsen Fremont
3. Fremont	Chelsea Clark Woods Cross
4. Weber	
5. Mountain Crest	5. Shari Darley East
6. Woods Cross	6. Amy DouglasWeber
T II	Long Jump
Javelin	
 Jennifer Brantley 118'09.00 Murray 	1. Jayni Larsen 18'02.00 Fremont
Susan Hammond Sky View	Paivi Hansen Spanish Fork
Jen Eldredge Lone Peak	3. Andrea ChuggFremont
Kiera Tuttle Woods Cross	4. Amanda Magalei Bountiful
Amber DeVries Fremont	5. Emily Anderson Fremont
Tasha Johns Spanish Fork	Michelle Bishop Pleasant Grove
Shot Put	
 Tatum Weher 37'00.50 Weber 	
Natalie MasonBox Elder	
Elisa Eklof Lone Peak	
4. Berlin Leavo Woods Cross	
Morgan MasonBox Elder	
6. Michelle Bowen Sky View	
3A SCHOOLS: Brigham Young University, May 12-1	13
Team Score	100 M Dash
Cedar City	Aimee Christensen 12.18 Cedar City
Pine View	Kelly Schoney Cedar City
Canyon View	Mik'l Hacker Pine View
Delta	4. Ashley Whiting Wasatch
Judge Memorial	5. Brittney Johnson Delta
Tooele	6. Sarah Preston Judge Memorial
Park City	200 87 D (
Richfield	200 M Dash
Morgan	 Aimee Christensen 25.15 Cedar City
Ogden 22.50	Ashley Whiting Wasatch
Snow Canyon 22.50	Mik'l Hacker Pine View
Bear River 22	4. Jennifer Rockwell Tooele
Wasatch	Cheryl Banks Cedar City
Uintah 21	Arianne Einfeldt Cedar City
Hurricane	
Dixie 14	400 M Dash
Carbon 13	1. Aimee Christensen 56.32 Cedar City
Granite 10	2. Jennifer Rockwell Tooele
Ben Lomond 4	3. Ashley WhitingWasatch
Lehi	4. Kathleen Smyth Judge Memorial
Emery County 1	5. Danell Gray Canyon View
	Arianne Einfeldt Cedar City
	o. Antonio Elinoidi



800 M Run	Medley Relay
1. Kathleen Smyth 2:19.23 . Judge Mem.	1. Judge Memorial 4:15.60
2. Arianne Einfeldt Cedar City	2. Richfield
3. Lindsay Olson Morgan	3. Cedar City
4. Kine Bjerga Canyon View	4. Pine View
5. Jennifer Rockwell Tooele	5. Morgan
6. Lorien Proctor Canyon View	6. Hurricane
o. Borien Proctor Carryon view	o. Humcane
1600 M Run	Javelin
1. Lindsay Olson 5:14.14 Morgan	1. Selena Rowley 117'06.00 Delta
2. Kine Bjerga Canyon View	2. Shara Rowley Delta
3. Emily Prestwich Cedar City	3. Amy Maxwell Canyon View
4. Alisha Bezanson Cedar City	4. Brittney Mecham Delta
5. Misha EverettPine View	5. Candace Lukenbach Park City
6. Stephanie Hart Cedar City	6. Jill Lowery Tooele
2200 MA D	
3200 M Run	Shot Put
1. Kine Bjerga 11:33.18 Canyon View	1. Valynn Rugsley 39'04.75 Bear River
2. Stephanie Hart Cedar City	2. Kanani Ava Pine View
3. Alisha Bezanson Cedar City	3. Jill Lowery Tooele
4. Meg Knudsen Park City	4. Cristen Carlson Carbon
5. Misha EverettPine View	5. Latonia Pikula Dixie
6. Emily PrestwichCedar City	6. Shelbee Jensen Snow Canyon
100 M Hurdles	Discus
1. Hillary Enloe 14.94 Uintah	1. Melissa Bennett 121'06.00 Cedar City
2. Kelly Schoney Cedar City	2. Kristen BleazardTooele
3. Sara Oldroyd Richfield	3. Valynn Pugsley Bear River
4. Jenn Jackman Park City	4. Kanani Ava
5. Danielle Scott Judge Memorial	5. Jill Lowery
6. Brittany Lott Hurricane	6. Cristen Carlson
300 M Hurdles	High Jump
1. Sara Oldroyd 44.11 Richfield	1. Lanette Noble 5'10.00 Granite
2. Jenn Jackman Park City	2. Brittany Lott Hurricane
3. Hillary Enloe Uintah	2. Jenny Nielson Delta
4. Kelly Schoney Cedar City	4. Jessica Draper Delta
5. Rachel Pruett Canyon View	5. Ashlee Whitehead Snow Canyon
6. Ember Shaner Ogden	6. Jacque Bair Snow Canyon
400 Meter Relay	Long Jump
1. Cedar City	Long Jump 1. Mik'l Hacker 17'06.25 Pine View
2. Judge Memorial	
3. Pine View	2. Kandice Eardley Dixie
	3. Samantha Barrett Bear River
4. Ogden	4. Hillary Enloe
5. Snow Canyon	5. Neesha Brooks Pine View
6. Richfield	6. Tomy WilliamsLehi
1600 M Relay	
1. Ogden 4:03.10	
2. Canyon View	
3. Park City	
4. Cedar City	
5. Carbon	
6. Morgan	
o. Wioigan	



2A SCHOOLS: Brigham Young University, May 12-13

Team Score	1600 M Run
Millard 107	1. Tori Edwards 5:20.92 Parowan
Manti 100	2. Rena Williams Beaver
Juab	3. Marilyn Harris Monticello
Beaver 68	4. Megan Degering South Summir
Gunnison Valley	5. Jaime RichardsonManti
North Summit	6. Ruby Waters Beaver
North Sevier	
Parowan	3200 M Run
Grantsville	1. Rena Williams 11.56.55 Beaver
Grand County	2. Marilyn Harris Monticello
Monticello	3. Jaime Richardson
San Juan	4. Alisha Wilson Juah
Duchesne 9	5. Kristen Snyder North Summi
	6. Holly Brauer Beaver
Rowland Hall 5	
South Sourier 5	100 M Hurdles
South Sevier	1. Mandi Hodges 16.02 Grand County
Enterprise	2. Rachelle O'Donnell Mant
100.155	3. Shilo Belnap Gunnison Valley
100 M Dash	4. Lisa PectolGrantsville
1. Nina Madsen 12.66 Manti	5. Kathryn WoodlandJual
2. Alecia Stoddard Juab	6. Paris NielsonSan Juan
3. Kim Anderson Millard	and the second second
4. Michelle Lovell Juab	300 M Hurdles
5. Celeste Jolley Millard	 Shilo Belnap 47.21 . Gunnison Valley
6. Brittin Peterson Manti	2. Rachelle O'Donnell Mant
200 M D	3. Mandi HodgesGrand County
200 M Dash	4. Kathryn Woodland Juah
1. Nina Madsen 26.35	5. Toni Hershkowitz Beave
2. Alecia StoddardJuab	6. Lindsay Beckstrand Millard
3. Kim Anderson Millard	400.75
4. Michelle LovellJuab	400 Meter Relay
5. Gentry Sargent North Summit	1. Manti 50.47
6. Tiffany Holt Millard	2. Juab
400 M DI	3. Millard
400 M Dash	4. North Sevier
1. Shilo Belnap 59.36 . Gunnison Valley	5. Grand County
2. Gentry Sargent North Summit	6. Parowan
3. Tiffany Holt	4 (00) 4
4. Tana Sampson	1600 Meter Relay
5. Hanna Wight	1. Beaver 4:13.13
6. Candace Barton Beaver	2. Millard
800 M Run	3. Juab
1. Tori Edwards 2:23.73 Parowan	4. North Summit
2. Shilo Belnap Gunnison Valley	5. North Sevier
Snilo Beinap Gunnison Valley Rena Williams Beaver	6. Manti
	Malland
4. Hanna Wight	Medley Relay
5. Jaimie Luster	1. North Summit 4:26.54
6. Adrienne Martain Rowland Hall	2. Manti
	3. Beaver
	4. Monticello
	5. Millard
	6 Inch



6. Juab


mach & r	icia Giris
Javelin 1. Amy Hatton 105'05.00 Millard 2. Stacy Marshall Beaver	High Jump 1. Nettie Smalley 5'04.00 Juab 2. Lindsay Beckstrand Millard
3. Lindsey Roberts North Sevier	3. Kristen Child Millard
4. Carla Coats Millard	4. Ashli Vernon North Summi
5. Halie SandersNorth Sevier	5. Tiffany Stilson Mant
6. Crystal Robinson North Summit	6. Jaylene Dalley Gunnison Valley
Shot Put	Long Jump
1. Rachel Hislop 32'03.00 Grantsville	1. Nina Madsen 16'09.00 Ma
2. Amy Hatton Millard	2. Celeste Jolley Milla
3. Lindsey Roberts North Sevier	3. Rachelle O'Donnell Ma
4. Kristyn Newton Juab	4. Rachel Pectol Grantsvi
5. Katy Cooke Parowan	5. Nettie Smalley
6. Janae BesendorferJuab	6. Christina GuymonSan Ju
Discus	
1. Anny Degraffenreid 104'09.00Millard	
2. Lynette Jensen Gunnison Valley	
3. Sheri Spencer Juab	
4. Annie Mortenson Parowan	
5. Christine Sedgman Juab	
6. Kristyn Newton Juab	
Team Score	200 M Dash 1. Brooke Hiskey 26.92
Wayne	2. Sarah Mayer Milfo
Panguitch 84 Milford 73	3. Andrea Fisher Dugw
	4. Danelle PeartRi
Dugway	5. Brittney Hiskey Way
Rich	
Altamont 33	6. Cortney Johns Dugw
	6. Cortney Johns Dugw.
Pilite	400 M Run 1. Mandy Cooper 59.32 Panguit
Piute	400 M Run 1. Mandy Cooper 59.32 Panguit 2. Brooke Hiskey Way
Green River 21	400 M Run 1. Mandy Cooper 59.32 Panguit 2. Brooke Hiskey Way 3. Shantee Releford Layton Christi
Green River	400 M Run 1. Mandy Cooper 59.32 Panguit 2. Brooke Hiskey Way 3. Shantee Releford Layton Christi 4. Lacee Leach
Green River21Salt Lake Lutheran21Manila20	400 M Run 1. Mandy Cooper 59.32 Panguit 2. Brooke Hiskey Way 3. Shantee Releford Layton Christi 4. Lacee Leach
Green River21Salt Lake Lutheran21Manila20Valley9	400 M Run 1. Mandy Cooper 59.32 Panguit 2. Brooke Hiskey Way 3. Shantee Releford Layton Christi 4. Lacee Leach
Green River21Salt Lake Lutheran21Manila20	400 M Run 1. Mandy Cooper 59.32 Panguit 2. Brooke Hiskey Way 3. Shantee Releford Layton Christi 4. Lacee Leach Panguit 5. Brittney Hiskey Way 6. Cortney Johns Dugw
Green River21Salt Lake Lutheran21Manila20Valley9Layton Christian6	400 M Run 1. Mandy Cooper 59.32 Panguit 2. Brooke Hiskey Way 3. Shantee Releford Layton Christi 4. Lacee Leach Panguit 5. Brittney Hiskey Way 6. Cortney Johns Dugw
Green River 21 Salt Lake Lutheran 21 Manila 20 Valley 9 Layton Christian 6 Tabiona 4	400 M Run 1. Mandy Cooper 59.32 Panguit 2. Brooke Hiskey Way 3. Shantee Releford Layton Christi 4. Lacee Leach
Green River 21 Salt Lake Lutheran 21 Manila 20 Valley 9 Layton Christian 6 Tabiona 4 East Carbon 3	400 M Run 1. Mandy Cooper 59.32 Panguit 2. Brooke Hiskey Way 3. Shantee Releford Layton Christi 4. Lacee Leach Panguit 5. Brittney Hiskey Way 6. Cortney Johns Dugw 800 M Run 1. Nessa Blackburn 2:30.64 Way 2. Amada Chavez St. Jose
Green River 21 Salt Lake Lutheran 21 Manila 20 Valley 9 Layton Christian 6 Tabiona 4 East Carbon 3 Wasatch Academy 2	400 M Run 1. Mandy Cooper 59.32 Panguitt 2. Brooke Hiskey Way 3. Shantee Releford Layton Christi 4. Lacee Leach Panguitt 5. Brittney Hiskey Way 6. Cortney Johns Dugw 800 M Run 1. Nessa Blackburn 2:30.64 Way 2. Amada Chavez St. Jose 3. Nancy Ellett Way
Green River 21 Salt Lake Lutheran 21 Manila 20 Valley 9 Layton Christian 6 Tabiona 4 East Carbon 3 Wasatch Academy 2	400 M Run 1. Mandy Cooper 59.32 Panguit 2. Brooke Hiskey Way 3. Shantee Releford Layton Christi 4. Lacee Leach Panguit 5. Brittney Hiskey Way 6. Cortney Johns Dugw 800 M Run 1. Nessa Blackburn 2:30.64 Way 2. Amada Chavez St. Jose 3. Nancy Ellett Way 4. Suzanne Ellett Way
Green River 21 Salt Lake Lutheran 21 Manila 20 Valley 9 Layton Christian 6 Tabiona 4 East Carbon 3 Wasatch Academy 2 Wendover 1	400 M Run 1. Mandy Cooper 59.32 Panguit 2. Brooke Hiskey Way 3. Shantee Releford Layton Christi 4. Lacee Leach Panguit 5. Brittney Hiskey Way 6. Cortney Johns Dugw 800 M Run 1. Nessa Blackburn 2:30.64 Way 2. Amada Chavez St. Jose 3. Nancy Ellett Way 4. Suzanne Ellett Way 5. Aimie Faucett St. Jose
Green River 21 Salt Lake Lutheran 21 Manila 20 Valley 9 Layton Christian 6 Tabiona 4 East Carbon 3 Wasatch Academy 2 Wendover 1 100 M Dash 1 1. Mandy Cooper 12.86 Panguitch 2. Sarah Mayer Milford	400 M Run 1. Mandy Cooper 59.32 Panguit 2. Brooke Hiskey Way 3. Shantee Releford Layton Christi 4. Lacee Leach Panguit 5. Brittney Hiskey Way 6. Cortney Johns Dugw 800 M Run 1. Nessa Blackburn 2:30.64 Way 2. Amada Chavez St. Jose 3. Nancy Ellett Way 4. Suzanne Ellett Way 5. Aimie Faucett St. Jose
Green River 21 Salt Lake Lutheran 21 Manila 20 Valley 9 Layton Christian 6 Tabiona 4 East Carbon 3 Wasatch Academy 2 Wendover 1 100 M Dash 1 1. Mandy Cooper 12.86 Panguitch 2. Sarah Mayer Milford 3. Brooke Hiskey Wayne	1. Mandy Cooper 59.32 Panguitt 2. Brooke Hiskey Way: 3. Shantee Releford Layton Christie 4. Lacee Leach
Green River 21 Salt Lake Lutheran 21 Manila 20 Valley 9 Layton Christian 6 Tabiona 4 East Carbon 3 Wasatch Academy 2 Wendover 1 100 M Dash 1 1. Mandy Cooper 12.86 Panguitch 2. Sarah Mayer Milford 3. Brooke Hiskey Wayne 4. Kerri Phillips Dugway	400 M Run 1. Mandy Cooper 59.32 Panguit 2. Brooke Hiskey Way 3. Shantee Releford Layton Christi 4. Lacee Leach Panguit 5. Brittney Hiskey Way 6. Cortney Johns Dugw 800 M Run 1. Nessa Blackburn 2:30.64 Way 2. Amada Chavez St. Jose 3. Nancy Ellett Way 4. Suzanne Ellett Way 5. Aimie Faucett St. Jose 6. Rebecca Luke Green Riv
Green River 21 Salt Lake Lutheran 21 Manila 20 Valley 9 Layton Christian 6 Tabiona 4 East Carbon 3 Wasatch Academy 2 Wendover 1 100 M Dash 1 1. Mandy Cooper 12.86 Panguitch 2. Sarah Mayer Milford 3. Brooke Hiskey Wayne 4. Kerri Phillips Dugway 5. Misti Groll Rich	400 M Run 1. Mandy Cooper 59.32 Panguit 2. Brooke Hiskey Way 3. Shantee Releford Layton Christi 4. Lacee Leach Panguit 5. Brittney Hiskey Way 6. Cortney Johns Dugw 800 M Run 1. Nessa Blackburn 2:30.64 Way 2. Amada Chavez St. Jose 3. Nancy Ellett Way 4. Suzanne Ellett Way 5. Aimie Faucett St. Jose 6. Rebecca Luke Green Riv 1600 M Run 1. Nessa Blackburn 5:33.80 Way 2. Amada Chavez St. Jose
Green River 21 Salt Lake Lutheran 21 Manila 20 Valley 9 Layton Christian 6 Tabiona 4 East Carbon 3 Wasatch Academy 2 Wendover 1 100 M Dash 1 1. Mandy Cooper 12.86 Panguitch 2. Sarah Mayer Milford 3. Brooke Hiskey Wayne 4. Kerri Phillips Dugway	400 M Run 1. Mandy Cooper 59.32 Panguit 2. Brooke Hiskey Way 3. Shantee Releford Layton Christi 4. Lacee Leach Panguit 5. Brittney Hiskey Way 6. Cortney Johns Dugw 800 M Run 1. Nessa Blackburn 2:30.64 Way 2. Amada Chavez St. Jose 3. Nancy Ellett Way 4. Suzanne Ellett Way 5. Aimie Faucett St. Jose 6. Rebecca Luke Green Riv 1600 M Run 1. Nessa Blackburn 5:33.80 Way



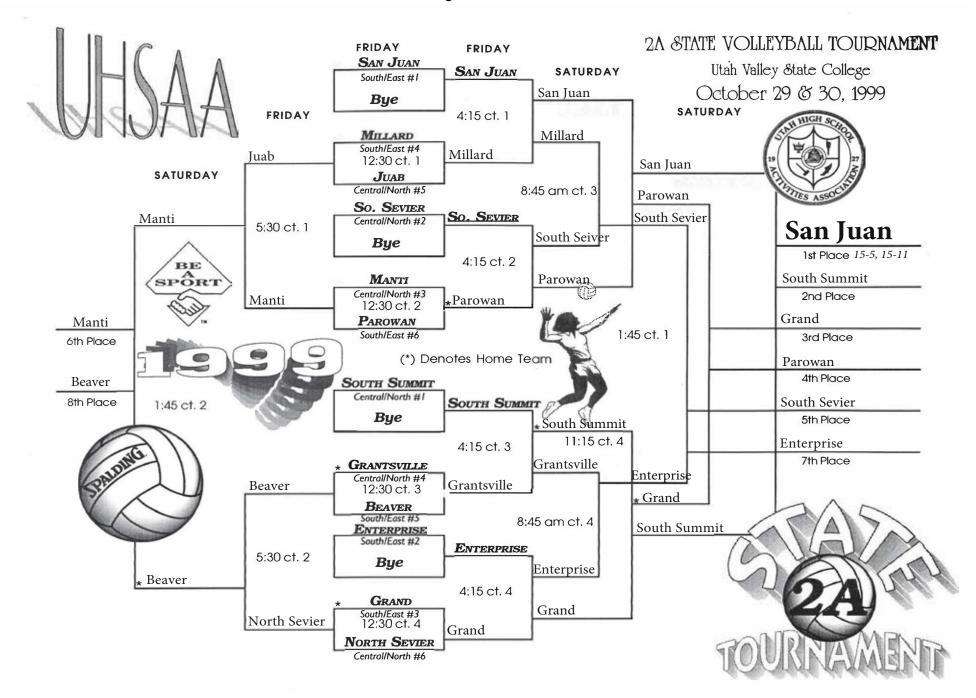
3200 M Run 1. Nessa Blackburn 11:48.97 Wayne 2. Maxi Miller Panguitch 3. Suzanne Ellett Wayne 4. Amanda Pace Wayne 5. Amada Chavez St. Joseph 6. Stacie Steed Piute	Javelin 1. Shelly Hatch 116'01.00
100 M Hurdles	Shot Put
1. Danelle Peart 16.20Rich	1. Brittany Stewart 34'07.25 Milford
2. Haylee Willden Milford	2. Wyann Weidman Altamont
3. Tiffany Hulet Panguitch	3. Mary Dinsdale St. Joseph
4. Andrea Fisher Dugway	4. Carol Lam Salt Lake Lutheran
5. Kali Taylor	5. Miriam Mitchell Green River
6. Kadie Olsen Manila	6. Tawni Bigelow Green River
0. Radie Olseii iviailia	o. Tawin Digelow Green River
300 M Hurdles	Discus
1. Danelle Peart 47.84Rich	1. Miriam Mitchell 95'05.00 Green River
2. Tiffany Hulet Panguitch	2. Natalie Heaton Valley
3. Andrea Fisher	3. Miri Brockmeier Salt Lake Lutheran
4. Kali Taylor	4. Jenny Prettyman Wayne
5. Nkoyo Effiong St. Joseph	5. Tera Filan Salt Lake Lutheran
6. Kadie Olsen Manila	6. Tiffannie Lamb Manila
o. Rudio Olden	
400 M Relay	High Jump
400 M Relay 1. Milford	1. Laurie Blackwell 5'02.00 Piute
1. Milford50.91	1. Laurie Blackwell 5'02.00 Piute
 Milford	Laurie Blackwell 5'02.00 Piute Kali Taylor Wayne
 Milford	 Laurie Blackwell 5'02.00 Piute Kali Taylor Wayne Danelle Peart Rich
 Milford	1. Laurie Blackwell 5'02.00
 Milford	1. Laurie Blackwell 5'02.00 Piute 2. Kali Taylor Wayne 3. Danelle Peart Rich 4. Haylee Willden Milford 5. Janae VanTassel Tabiona 6. Ashlee Jensen Wayne
 Milford	1. Laurie Blackwell 5'02.00 Piute 2. Kali Taylor Wayne 3. Danelle Peart Rich 4. Haylee Willden Milford 5. Janae VanTassel Tabiona 6. Ashlee Jensen Wayne Long Jump
 Milford	1. Laurie Blackwell 5'02.00
 Milford	1. Laurie Blackwell 5'02.00 Piute 2. Kali Taylor Wayne 3. Danelle Peart Rich 4. Haylee Willden Milford 5. Janae VanTassel Tabiona 6. Ashlee Jensen Wayne Long Jump 1. Haylee Willden 16'00.50 Milford 2. Macey Willden Milford
 Milford	1. Laurie Blackwell 5'02.00
 Milford	1. Laurie Blackwell 5'02.00 Piute 2. Kali Taylor Wayne 3. Danelle Peart Rich 4. Haylee Willden Milford 5. Janae VanTassel Tabiona 6. Ashlee Jensen Wayne Long Jump 1. Haylee Willden 16'00.50 Milford 2. Macey Willden Milford 3. Wyann Weidman Altamont 4. Megan Brian Wayne
 Milford	1. Laurie Blackwell 5'02.00 Piute 2. Kali Taylor Wayne 3. Danelle Peart Rich 4. Haylee Willden Milford 5. Janae VanTassel Tabiona 6. Ashlee Jensen Wayne Long Jump 1. Haylee Willden 16'00.50 Milford 2. Macey Willden Milford 3. Wyann Weidman Altamont 4. Megan Brian Wayne 5. Teri Hatch Piute
 Milford	1. Laurie Blackwell 5'02.00 Piute 2. Kali Taylor Wayne 3. Danelle Peart Rich 4. Haylee Willden Milford 5. Janae VanTassel Tabiona 6. Ashlee Jensen Wayne Long Jump 1. Haylee Willden 16'00.50 Milford 2. Macey Willden Milford 3. Wyann Weidman Altamont 4. Megan Brian Wayne
 Milford	1. Laurie Blackwell 5'02.00 Piute 2. Kali Taylor Wayne 3. Danelle Peart Rich 4. Haylee Willden Milford 5. Janae VanTassel Tabiona 6. Ashlee Jensen Wayne Long Jump 1. Haylee Willden 16'00.50 Milford 2. Macey Willden Milford 3. Wyann Weidman Altamont 4. Megan Brian Wayne 5. Teri Hatch Piute
 Milford	1. Laurie Blackwell 5'02.00 Piute 2. Kali Taylor Wayne 3. Danelle Peart Rich 4. Haylee Willden Milford 5. Janae VanTassel Tabiona 6. Ashlee Jensen Wayne Long Jump 1. Haylee Willden 16'00.50 Milford 2. Macey Willden Milford 3. Wyann Weidman Altamont 4. Megan Brian Wayne 5. Teri Hatch Piute
1. Milford	1. Laurie Blackwell 5'02.00 Piute 2. Kali Taylor Wayne 3. Danelle Peart Rich 4. Haylee Willden Milford 5. Janae VanTassel Tabiona 6. Ashlee Jensen Wayne Long Jump 1. Haylee Willden 16'00.50 Milford 2. Macey Willden Milford 3. Wyann Weidman Altamont 4. Megan Brian Wayne 5. Teri Hatch Piute
1. Milford	1. Laurie Blackwell 5'02.00 Piute 2. Kali Taylor Wayne 3. Danelle Peart Rich 4. Haylee Willden Milford 5. Janae VanTassel Tabiona 6. Ashlee Jensen Wayne Long Jump 1. Haylee Willden 16'00.50 Milford 2. Macey Willden Milford 3. Wyann Weidman Altamont 4. Megan Brian Wayne 5. Teri Hatch Piute
1. Milford	1. Laurie Blackwell 5'02.00 Piute 2. Kali Taylor Wayne 3. Danelle Peart Rich 4. Haylee Willden Milford 5. Janae VanTassel Tabiona 6. Ashlee Jensen Wayne Long Jump 1. Haylee Willden 16'00.50 Milford 2. Macey Willden Milford 3. Wyann Weidman Altamont 4. Megan Brian Wayne 5. Teri Hatch Piute
1. Milford	1. Laurie Blackwell 5'02.00 Piute 2. Kali Taylor Wayne 3. Danelle Peart Rich 4. Haylee Willden Milford 5. Janae VanTassel Tabiona 6. Ashlee Jensen Wayne Long Jump 1. Haylee Willden 16'00.50 Milford 2. Macey Willden Milford 3. Wyann Weidman Altamont 4. Megan Brian Wayne 5. Teri Hatch Piute
1. Milford	1. Laurie Blackwell 5'02.00 Piute 2. Kali Taylor Wayne 3. Danelle Peart Rich 4. Haylee Willden Milford 5. Janae VanTassel Tabiona 6. Ashlee Jensen Wayne Long Jump 1. Haylee Willden 16'00.50 Milford 2. Macey Willden Milford 3. Wyann Weidman Altamont 4. Megan Brian Wayne 5. Teri Hatch Piute



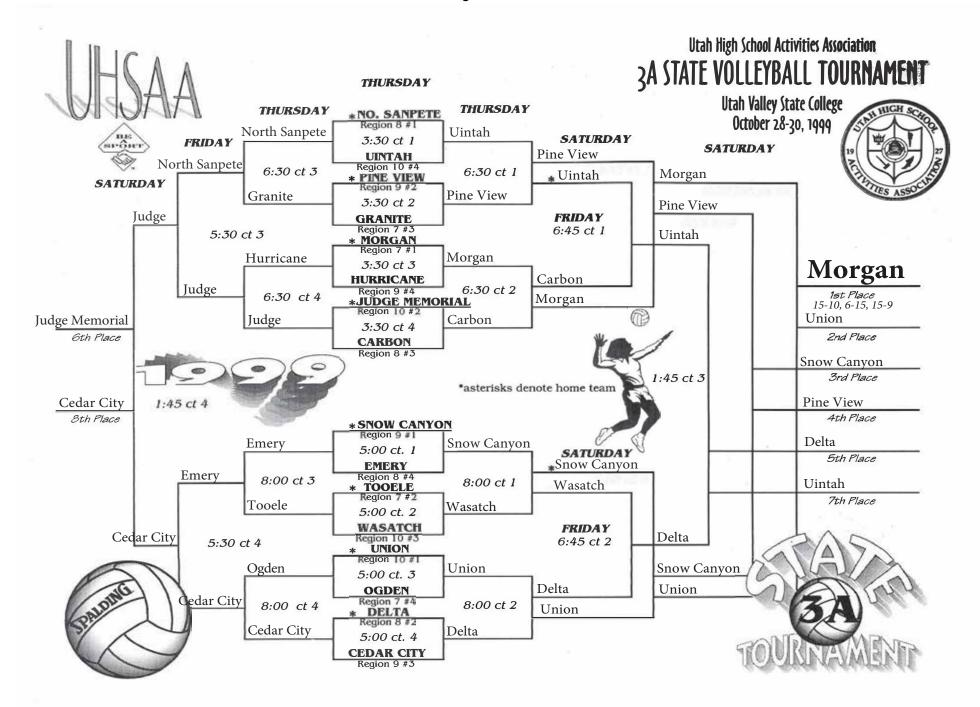
Volleyball - 1A



Volleyball - 2A




Volleyball - 3A






Volleyball - 4A



Volleyball - 5A



2000 Wrestling State Results

5A SCHOOLS: UVSC, February 9-11_____



Team	Score
Layton	197.5
Brighton	
Viewmont	
West Jordan	140.5
Mountain View	130.0
Orem	96.0
Hillcrest	85.5
Riverton	79.5
Cottonwood	70.0
Davis	67.0
Taylorsville	66.0
Alta	
Timpanogos	56.5
Clearfield	
Kearns	49.0
Hunter	36.0
Northridge	27.0
Skyline	
Jordan	
Bingham	17.0
Copper Hills	

opei n	1118	0.0
First	Place	
103	Ben Kjar	Viewmont
112	Tyler Allen	
119	Cam Jones	
125	Zack Lamano	
130	Josh Kennedy	Viewmont
135	Pat Garcia	Hillcrest
140	Robb Maxwell	Brighton
145	Wayne Watts	Riverton
152	Kellen Tsosie	Kearns
160	Darin Harris	Hunter
171	Braden Hansen	Layton
189	Dan Chavis	Brighton
215	Matt Cole	Cottonwood
275	Erik Freeman	Orem
Seco	nd Place	
103	Daryl Spackman	
112	Ben Sullivan	Brighton
119	Chris Adams	Layton
125	Mike Gravett	Orem
130	Todd Perry	Riverton
135	Landon Burrup	
140	Mario Sillito	Mountain View

171	Luke Kjar Viewmont
189	Eric WahlinCottonwood
215	Jordan BrownLayton
275	Graham Coppard West Jordan
TD1 4	1.00
	d Place
103	Jared Isom Layton
112	Blake Isom Layton
119	Wade Steed
125	Oliver Bradstreet Taylorsville
130	Tommy Bauer Mountain View
135	Josh Lamano Layton
140	John Hendrickson Hillcrest
145	Ben McAffee Mountain View
152	Todd Ricks Layton
160	Hadyn Call Viewmont
171	Brandon Ploehn Brighton
189	Bryce Galbraith Clearfield
215	Jake Johnnson
275	Derek Peterson Timpanogos
Four	th Place
103	Steve Russo Mountain View
112	Brad Perry Riverton
119	Jesse Vincent West Jordan
125	Mark South Mountain View
130	Cody Fehlberg Orem
135	Adam Shephard Northridge
140	Sam Allen Davis
145	J.J. Love Layton
152	Mike Thornton Davis
160	Josh Rennert Brighton
171	Phil Olsen Taylorsville
189	Aaron Smith Alta
215	Noah Fager West Jordan
275	Aaron PrattClearfield
	Place
103	Dan Gardner Clearfield
112	Mike Haslam Northridge
119	Devin Ashcroft Taylorsville
125 130	Kennedy Nate Brighton Jon Robbins Viewmont
135	Matt Hoskins Davis
140	Marc Fenwick Viewmont
145	Bryce Olsen West Jordan
152	Austin Young Cottonwood
160	Tristan White West Jordan
171	Brandon Hagler Orem
189	Ryan Barnes Kearns
215	Troy Maxfield Skyline
275	Dylan HoltHillcrest

145

152

160

Taylor Mallard Layton

Jesse Wright.....Jordan

Harley Babcock West Jordan

Sixth Plac		145	Gary Harker Davi
103 Kevin BishopCottonwood		152	Steve Clawson Timpanogo
112 Chris Jones West Jordan		160	Eric Lott Binghar
119 Jess	Reed Orem	171	Alex Ware West Jorda
125 Jesse	y Draney Mountain View	189	John Covey Timpanogo
130 Mik	Christofferson West Jordan	215	Corey Dodds Hillcres
135 Joe !	ławkes Orem	275	Matt Siaosi Kearn
	ohnsonBingham	213	Matt Slaosi Keatil
	SC, February 9-11		
Team	Score		
	204.5		
Sky View			
	Crest 132.5		
Springville			
	rk 111.5		
		140	Bryn Winward Box Elde
	ove	145	
		152	Robert Hancey Sky View
			Rusty Lofthouse Mountain Cres
		160	Justin Newby Box Elde
	74.0	171	Kimball Cluff Lone Peal
	66.0	189	Josh Anderson Box Elde
		215	Ben Jones Prove
	57.0	275	Naloti Ngata Highland
American I	ork		
Ronneville	15.0	Thir	d Place
Cyprus	12.0	103	Travis Evans Box Elder
West		112	Tyler Price Sky View
Woods Cro	ss	119	Layne Davis Sky View
Roy	6.0	125	Ryan Kelly Bountifu
		130	Jared Harbough Highland
		135	Jesse GreenOlympus
		140	Aaron Tate Highland
First Place		145	
	n Webb Spanish Fork		Chuck Richins Spanish Fork
	Hardy Box Elder	152	D.J. Grange Mountain Cres
	Spencer Pleasant Grove	160	Luke McCausland Springville
	**************************************	171	Tyler Nelson Logar
	on Ortegon Weber	189	Brady Taylor Murray
	Cutler Box Elder	215	Nate HerrscherOlympus
	Newby Box Elder	275	Billy GreenFremont
	Clark Spanish Fork		
	chroeder Mountain Crest	Four	th Place
152 Jake	Wright Payson	103	Kenyon Christen Springville
	on Buswell Weber	112	Brandon Ratcliffe Springville
171 Wes	on PopeSpringville	119	Ben Sheldon Springville
	Hancey Sky View	125	Justin Rawle Springville
	Cooley Logan	130	
	i Fiefia Mountain Crest	135	Cole Ratcliffe
			Louis Schardine Springville
Second Pla	ce	140	Eric Wadman Weber
	WrightPayson	145	Caz Lupus Pleasant Grove
	ArgyleProvo	152	Dallas Gates Pleasant Grove
전문실(iii : 1125)(i		160	Nate Hansen Sky View
	Hogan Payson	171	Karson Storey Fremont
125 Matt	Ripplinger Box Elder	189	Josh Cook Lone Peak
	Alldradga Dlaggast Crosss	215	Tyler Kyriopulos Mountain Crest
130 Scott	Alldredge Pleasant Grove Mock Weber	275	Brent Thomas Sky View



			•	
	Fifth Place	Civth	Place	
	103 Jacob Christensen Lone Peak	103	Jarrom Johnson	Day Eldan
	C	112	T.J. Brindley	•
	119 Joe Shannon	119	Erik Sundquist	
	125 Steven Gull Spanish Fork	125	Matt Wilson	
	130 Devin Orvin Lone Peak	130	Will Sumsion	
	135 Josh Conner Highland	135	Andy Baggs	
	140 Coleson Flake Lone Peak	140	Tim Panter	
	145 Dusty James Weber	145	Pete Black	
	152 Nick Larsen Sky View	152	Spencer Marchant	
	160 James BirdsleyOlympus	160	Jake Haws	Provo
	171 Dustin Hofeins Provo	171	Jon Ashton	
	189 Aaron McPherson Bonneville	189	Nick Mills	Bountiful
	215 Spencer Boone Provo	215	Nathan Warner	Cyprus
	275 Seth Metcalf Murray	275	Jared Heaton	Lone Peak
3AS	SCHOOLS: UVSC, February 10-12			
	Team Score			
	Wasatch			
	Delta 196.0			
	Uintah			
	Pine View			
	Morgan 99.5			
	Dixie 93.0			
	Bear River 89.0			
	Snow Canyon 88.5			
	Lehi	Seco	ond Place	
	Carbon	103	Chase Christensen	Delta
	North Sanpete 73.5	112	Luke Beckstrom	
	Union	119	Bold Butler	
	Hurricane 45.0	125	Shay Timothy	
	Richfield	130	Patrick Sharp	
		135	Eric Hafen	
	Canyon View	140	Wiley Barker	
	Tooele	145	Bart Klonizos	
	Cedar City	152	Judd Sweat	
	Granite			
	Emery 20.0	160	Brian Hawkins	
	Ben Lomond 18.0	171	Brett Gifford	
	Ogden 13.0	189	Gerard Habibian	
	Park City	215	Preston Probst	
				Wasatel
	2 4.11 (3.1)	275	Will Wedstel	
	First Place		rd Place	
	First Place 103 Cory Hacking Uintah		rd Place	Snow Canyor
	First Place 103 Cory Hacking	Thir	rd Place Tyler Whitchead	
	First Place 103 Cory Hacking Uintah 112 Chris Abbott Delta 119 Dustin Rock Morgan	Thir	rd Place Tyler Whitehead Morgan Taylor	Pine View
	First Place 103 Cory Hacking	Thir 103	rd Place Tyler Whitehead Morgan Taylor Mark Fisher	Pine Viev Pine Viev
	First Place 103 Cory Hacking Uintah 112 Chris Abbott Delta 119 Dustin Rock Morgan	Thi 103 112 119	Tyler Whitchead Morgan Taylor Mark Fisher Wesley Ruesch	Pine View Pine View Hurrican
	First Place 103 Cory Hacking	Thir 103 112 119 125 130	Tyler Whitehead Morgan Taylor Mark Fisher Wesley Ruesch Zack Elliott	Pine Viev Pine Viev Hurrican Bear Rive
	First Place 103 Cory Hacking Uintah 112 Chris Abbott Delta 119 Dustin Rock Morgan 125 Luke Francis Wasatch 130 Richie Cordova Wasatch 135 Duane Foote Uintah	Thii 103 112 119 125 130 135	Tyler Whitehead Morgan Taylor Mark Fisher Wesley Ruesch Zack Elliott Shane Sweat	Pine Viev Pine Viev Hurrican Bear Rive Wasatc
	First Place 103 Cory Hacking Uintah 112 Chris Abbott Delta 119 Dustin Rock Morgan 125 Luke Francis Wasatch 130 Richie Cordova Wasatch 135 Duane Foote Uintah 140 Mitch Morgan Wasatch	Thii 103 112 119 125 130 135 140	Tyler Whitchead Morgan Taylor Mark Fisher Wesley Ruesch Zack Elliott Shane Sweat Cody Wardle	Pine Viev Pine Viev Hurrican Bear Rive Wasatel
	First Place 103 Cory Hacking Uintah 112 Chris Abbott Delta 119 Dustin Rock Morgan 125 Luke Francis Wasatch 130 Richie Cordova Wasatch 135 Duane Foote Uintah 140 Mitch Morgan Wasatch 145 Tyson Murray Uintah	Thii 103 112 119 125 130 135 140 145	Tyler Whitehead Morgan Taylor Mark Fisher Wesley Ruesch Zack Elliott Shane Sweat Cody Wardle Rick Dutson	Pine Viev Pine Viev Hurrican Bear Rive Wasate Pine Viev
	First Place 103 Cory Hacking Uintah 112 Chris Abbott Delta 119 Dustin Rock Morgan 125 Luke Francis Wasatch 130 Richie Cordova Wasatch 135 Duane Foote Uintah 140 Mitch Morgan Wasatch 145 Tyson Murray Uintah 152 Elgin McCurdy Uintah	Thii 103 112 119 125 130 135 140 145 152	Tyler Whitehead Morgan Taylor Mark Fisher Wesley Ruesch Zack Elliott Shane Sweat Cody Wardle Rick Dutson Mike Casperson	Pine Viev Pine Viev Hurrican Bear Rive Wasate Pine Viev Delt
	First Place 103 Cory Hacking Uintah 112 Chris Abbott Delta 119 Dustin Rock Morgan 125 Luke Francis Wasatch 130 Richie Cordova Wasatch 135 Duane Foote Uintah 140 Mitch Morgan Wasatch 145 Tyson Murray Uintah 152 Elgin McCurdy Uintah 160 Pete Julander Wasatch	Thii 103 112 119 125 130 135 140 145 152 160	Tyler Whitehead Morgan Taylor Mark Fisher Wesley Ruesch Zack Elliott Shane Sweat Cody Wardle Rick Dutson Mike Casperson Cody Pherson	Pine Viev Pine Viev Hurricane Bear Rive Wasatel Pine Viev Delta Delta
	First Place 103 Cory Hacking Uintah 112 Chris Abbott Delta 119 Dustin Rock Morgan 125 Luke Francis Wasatch 130 Richie Cordova Wasatch 135 Duane Foote Uintah 140 Mitch Morgan Wasatch 145 Tyson Murray Uintah 152 Elgin McCurdy Uintah 160 Pete Julander Wasatch 171 Derek Davis Bear River	Thii 103 112 119 125 130 135 140 145 152 160 171	Tyler Whitehead Morgan Taylor Mark Fisher Wesley Ruesch Zack Elliott Shane Sweat Cody Wardle Rick Dutson Mike Casperson Cody Pherson David Gertsch	Pine View Pine View Hurricand Bear Rive Wasatch Pine View Pine View Delta Wasatch
	First Place 103 Cory Hacking Uintah 112 Chris Abbott Delta 119 Dustin Rock Morgan 125 Luke Francis Wasatch 130 Richie Cordova Wasatch 135 Duane Foote Uintah 140 Mitch Morgan Wasatch 145 Tyson Murray Uintah 152 Elgin McCurdy Uintah 160 Pete Julander Wasatch 171 Derek Davis Bear River 189 Ivan Bigney Wasatch	Thii 103 112 119 125 130 135 140 145 152 160 171 189	Tyler Whitehead Morgan Taylor Mark Fisher Wesley Ruesch Zack Elliott Shane Sweat Cody Wardle Rick Dutson Mike Casperson Cody Pherson David Gertsch Jon Ence	Pine View Pine View Hurricane Bear Rive Wasatch Pine View Delta Pine View Wasatch Snow Canyor
	First Place 103 Cory Hacking Uintah 112 Chris Abbott Delta 119 Dustin Rock Morgan 125 Luke Francis Wasatch 130 Richie Cordova Wasatch 135 Duane Foote Uintah 140 Mitch Morgan Wasatch 145 Tyson Murray Uintah 152 Elgin McCurdy Uintah 160 Pete Julander Wasatch 171 Derek Davis Bear River	Thii 103 112 119 125 130 135 140 145 152 160 171	Tyler Whitehead Morgan Taylor Mark Fisher Wesley Ruesch Zack Elliott Shane Sweat Cody Wardle Rick Dutson Mike Casperson Cody Pherson David Gertsch	Pine View Pine View Hurricane Bear River Wasatch Pine View Delta Pine View Delta Snow Canyon Delta



	Four	th Place		145	Robbie Dias Dixie
	103	Kevin Riding	Delta	152	Clint Fink Cedar City
	112	Cameron Dansie		160	D.J. Graham Emery
	119	Danny Laneri		171	Dan Bryan Delta
	125	Derrick Jarramillo		189	Coby Wilson Lehi
	130	Scott Barton		215	Gene MosesPine View
	135	Jake Abbott		275	Ken Toone Morgan
	140	Wayne Millsap		210	Acti Toole
				Civil	Place
	145	Todd Whimpey			
	152	Brad Snyder		103	Zong ThaoOgden
	160	Seth Ure		112	Colby Castagno Tooele
	171	Gary Boden		119	Joel Nelson Bear River
	189	Justin Meacham		125	Willey Hughes Dixie
	215	Eric Wilbur		130	Troy Fillmore Richfield
	275	Bart Betenson	Pine View	135	Jordache Wardell Morgan
				140	Adam PentzMorgan
		Place	12227100	145	Justin Leavitt Snow Canyon
	103	Chad Young		152	Daniel Curtis Uintah
	112	Juston Bradley	North Sanpete	160	Deryck Copley Canyon View
	119	Chris Peterson	Delta	171	Frankie VasquezCarbon
	125	Brad Nielson	Lehi	189	Chad Hansen Morgan
	130	Brandon Jacobsen	North Sanpete	215	Travesso Begaye Richfield
	135	Logan Nielson		275	Allen LudingtonCarbon
	140	Landon Lounsbury			37.
2A SC	HOOL	S: UVSC, February 1	0-12		
	Tea		Score		
	Juab		345.0		
	Mill	ard	294.0		
		h Summit		Seco	nd Place
		h Summit		103	Andy Butler Monticello
		/er		112	John Neff South Summit
		hesne		119	Troy PayJuab
		Juan		125	Mical Bracken Enterprise
		ntsville		130	Trevor Teeples Millard
		ticello		135	Curtis Cox South Summit
		h Sevier		140	Terry Diston North Summit
		ti		145	Dustin GrenhalghJuab
		rprise		2,400,000	Kevin Grant South Sevier
			1 7 2 2 2 2 2 2 2 2 2 2 2 2 2 2 2 2 2 2	152	
		nd County		160	Kelsey Robinson North Summit
		th Sevier		171	Colt Hamilton North Summit
		wan		189	Bradee Beddoes Juab
		nison		215	Aaron Westerman South Summit
	Kan	ab	0.0	275	Andy Schumann South Summit
	Firs	t Place	7,00,08524	Thir	rd Place
	103	Tyler Teeples	Millard	103	Zach Whitaker Millard
	112	Adam Stevens		112	Colby Foust North Summit
	119	Matt Anderson	Millard	119	Nathan Butler Monticello
	125	Curtis Tuttle		125	Kolby AndersonJuab
	130	Chet Ludlow		130	Devin Siddoway North Summit
	135	Cody Mortensen		135	Brandt Deaton North Sevier
	140	Dane Stephenson		140	Ryan McPherson Juab
	145	Courtney McQueen		145	Robbie Bradshaw Beaver
	152	Tanner Cowan		152	
	160	Ryan Ingram		160	Tye Shumway San Juan
	171			1000000	Nate Dandy San Juan
	189	McKinley Smith		171	John Zingelman Parowan
		Rick Jarvis		189	Charlie Fabrizio Duchesne
	215	Jaren Lynn		215	Brad Knight Grand County
	275	Pace Jorgensen	Grantsville	275	Jesse Boone Millard



For	ırth Place		145	Luke Dobson	Millard
103	Adam Lacy	San Juan	152	Lee Grimm	Parowan
112	Mark Snyder	Monticello	160	Aaron Bean	Manti
119			171	Cole Peterson	
125	Ben Leavitt	South Summit	189	Ryan Johnson	South Summit
130	Cameron Painter	Juab	215	Adam Zmerzliker	Grand County
135	Colton Bracken	Enterprise	275	Levi Hussey	Beaver
140	Riley Worwood	Juab			
145	Scott Wallace	Juab	Sixt	h Place	
152	Derek Denton	Manti	103	Lyle Evans	Grantsville
160	Joe Woods	Enterprise	112	Mike Ivie	Duchesne
171	Clayton Christensen	Grantsville	119	Luke Denton	Manti
189	Dylan Coon	Grantsville	125	Sam Maganaro	Enterprise
215	Shandon Jenkins	Duchesne	130	Chuck Francis	
275	Brett Cheney	Manti	135	Jake Christensen	
	No.		140	Mark Williams	North Sevier
Fif	th Place		145	Josh Winder	San Juan
103	Robbie Atkinson	South Summit	152	Jon Walser	
112	Kent Marchant	Beaver	160	Chris Cole	
119			171	Chad Westover	
125			189	Shawn Begaye	
130			215	Steven Anderson	
135			275	Todd Thayne	
140	Richard Bartlett	Beaver	213	rodd rhayne	
	ayne nguitch			nd Place	D- '- 1
	nguitch ch		103	Roy Seals	Panguitch
	hitehorse		112	Dallas Edwards	
	ilford		119	Justin Lake	
	tamont		125	Mike Wilson	
	ute		130	Zach Hoffman	
	onument Valley		135	Gary Talbot	
	alley		140	KeyCee Anderson	
	calante		145	Josh Anderson	
LS	carante	2.0	152	Joe Noyes	
Fi	rst Place		160	Ben Peterson	
10		Milford	171	Dustin Thomas	
11			189	Errol Thomas	
11			215	Shay Farnsworth	
12	-		275	Aaron Dunsmore	Altamont
13			Th:-	J Dlace	
13	,		103	d Place	Diuta
14			112	Dexter Newby	
14			119	Curtis Carter	
15			125		
16	*		130	Tony Henry	
17			135	Rusty Pearson Everitt Thomas	
18			140	Tyrel Taylor	
21			145	Derrick Huffaker	
27	1		152	Matt Cox	
			160	Justin Nelson	
			171	Nate Nakai	
			189	Joe Smiley	
			215	Tyson Nebeker	
			275	Andrew Reddan	
			2,0		I diiganteli



Fourth Place 145			Nathan Cooper Panguitc	
103	Zach Owens Panguitch	152	Antonio Lee Whitehorse	
112	Lonnie Milgate Panguitch	160	Cody Burr Piute	
119	Gavin Pace Wayne	171	Brett Dalton Panguitch	
125	Jessee Farnsworth Altamont	189	Byron Howard Panguitch	
130	Jared Porter Monument Valley	215	Ryan Wells Wayne	
135	Willis Hansen Altamont	275	Neil NakaiWhitehorse	
140	Bobby Lake Rich			